# VN30 Index

VN30 is a market-capitalization weighted index which measures the performance of 30 large cap and high liquidity stocks from VNAllshare.

Index Characteristics	
Number of Constituents	30
Full Market-Capitalization (Billion VND)	1,058,348
Free-float adjusted Market-Capitalization (Billion VND)	343,494
Average	11,450
Max	93,595
Min	1,689
Median	5,281
Weighted capitalization of largest company	27.25%
Weighted capitalization of top-10 companies	74.34%

#### Information

Base Date: 02/01/2009 Base Value: 313.34

Availability: Price and Total Return Frequency:

- VN30: Once per minute.

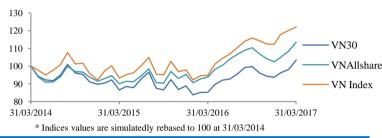
- VN30TRI: End of day.

Capping limit: 10%

**Index Volatility** 

Calculation Method: Free-float adjusted market-capitalization weighted index. Currency: VND

### Indices performance from 31/03/2014 to 31/03/2017



	3 months	6 months	1 year	3 years	5 years
VN30	4.20%	7.52%	11.96%	26.70%	36.08%

## **Correlation with VN Index**

	3 months	6 months	1 year	3 years	5 years
VN30	81.63%	88.82%	92.36%	93.41%	94.78%

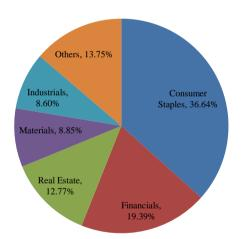
#### **Index Performance**

		Performance (%)							Annualized Performance (%)		
	2013	2014	2015	1 month	3 months	6 months	1 year	3 years	5 years	3 years	5 years
VN30	7.02%	-1.01%	5.48%	5.36%	10.35%	3.71%	21.26%	3.40%	38.62%	1.12%	6.75%

Weight

(%)

#### Sector Breakdown




# **Top-10 Constituents of Market Capitalization**

	Stock	Sector	Free-float adjusted market-cap (Billion VND)	Weight (%)
1	VNM	Consumer Staples	93,595	27.25%
2	VIC	Real Estate	38,590	11.23%
3	MSN	Consumer Staples	21,422	6.24%
4	HPG	Materials	21,241	6.18%
5	FPT	Information Technology	17,382	5.06%
6	MWG	Consumer Discretionary	14,246	4.15%
7	MBB	Financials	14,230	4.14%
8	STB	Financials	13,771	4.01%
9	VCB	Financials	13,276	3.86%
10	SSI	Financials	7,594	2.21%
		Total	255,347	74.34%

Disclaimer: "VN30", "VNMidcap", "VNSmallCap", "VN100", "VNAllshare" and "VNAllshare Sector" (collectively called "HOSE-Index") are the registered trademarks and/or service mark solely owned by, and proprietary to the Hochiminh Stock Exchange (HOSE). HOSE-Index can be used to create a range of index-linked products including but not limited to tracker funds, derivatives, etc. Such product creation is subject to approval by HOSE. For more information, please contact via email: index@hsx.vn

All information is provided for information purposes only. Every effort is made to ensure that all information given in this publication is accurate, but no responsibility or liability can be accepted by HOSE nor its directors, officers, employees, partners or licensors for any errors or for any loss from use of this publication or any of the information or data contained herein.



**Top-5 Sectors of Market Capitalization** 

<b>Consumer Staples</b>	5	125,864	36.64%
Financials	8	66,614	19.39%
Real Estate	2	43,874	12.77%
Materials	3	30,388	8.85%
Industrials	6	29,537	8.60%