TỔNG CÔNG TY CỔ PHẦN PHONG PHÚ

PHONG PHU CORPORATION

CỘNG HÒA XÃ HỘI CHỦ NGHĨA VIỆT NAM THE SOCIALIST REPUBLIC OF VIETNAM

Độc lập - Tự do - Hạnh phúc

Independence - Freedom - Happiness

Số: 103 /PP-TCKT No.: 103 /PP-TCKT Thành phố Hồ Chí Minh, ngày 31 tháng 03 năm 2025 Ho Chi Minh City, 31 March 2025

CÔNG BỐ THÔNG TIN ĐỊNH KỲ BÁO CÁO TÀI CHÍNH REGULAR DISCLOSURE OF INFORMATION ON FINANCIAL REPORTS

Kính gửi: Sở Giao dịch Chứng khoán Hà Nội (HNX) To: Hanoi Stock Exchange (HNX)

Thực hiện quy định tại khoản 3, khoản 4 Điều 14 Thông tư số 96/2020/TT- BTC ngày 16/11/2020 của Bộ Tài chính hướng dẫn công bố thông tin trên thị trường chứng khoán, **Tổng Cổng Ty Cổ phần Phong Phú** (MCK: PPH) thực hiện công bố thông tin báo cáo tài chính (BCTC) kiểm toán năm 2024 với Sở Giao dịch Chứng khoán Hà Nội như sau:

Complying with the provisions of Clause 3, Article 14 of Circular No. 96/2020/TT-BTC dated November 16th, 2020 of the Ministry of Finance guiding information disclosure on the stock market, Phong Phu Corporation (Stock code: PPH) would like to disclose the Audited Financial Statements in 2024 with Hanoi Stock Exchange as follows:

- 1. Tên tổ chức/ Name of Organization: TỔNG CÔNG TY CỔ PHẦN PHONG PHÚ/ Phong Phu Corporation
 - Mã chứng khoán/ Stock code: PPH
 - Địa chỉ/ Address: 48 Tăng Nhơn Phú, Kp18, Phường Tăng Nhơn Phú B, Tp. Thủ Đức, Tp. HCM/ No. 48 Tang Nhon Phu Street, Quarter 18, Tang Nhon Phu B Ward, Thu Duc City, Ho Chi Minh City, Vietnam.

 - 2. Nội dung thông tin công bố/ Content of information disclosure:
 - BCTC kiểm toán năm 2024 theo quy định tại khoản 3 Điều 14 Thông tư số 96/2020/TT-BTC gồm/ Audited Financial Statements in 2024 in accordance with Clause 3, Article 14 of Circular No. 96/2020/TT-BTC, including:
- ☐ BCTC riêng (Tổ chức không có công ty con và đơn vị kế toán cấp trên có đơn vị trực thuộc)/ Separate Financial Statements (Listed organizations has no subsidiaries and superior accounting units have affiliated units);

☑ BCTC hợp nhất (Tổ chức có công ty con)/ Consolidated Financial Statements (Listed organizations have subsidiaries);

- ☐ BCTC tổng hợp (Tổ chức có đơn vị kế toán trực thuộc tổ chức bộ máy kế toán riêng)/ Combined Financial Statements (Listed organizations has an accounting units directly under its own accounting system).
 - Các trường hợp thuộc diện phải giải trình nguyên nhân/ Cases in which the cause must be explained:



| + Tổ chức kiểm toán đưa ra ý kiến không phải là ý kiến chấp nhận toàn phần đối với BCTC | |
|--|----|
| (đối với BCTC được kiểm toán năm) / The auditing organization expresses an opinion that is not | |
| a fully accepted opinion for financial statements (for audited financial statements in 2024): | |
| ☐ Có/ Yes ☐ Không/ No | |
| Văn bản giải trình trong trường hợp tích có / Explanatory documents in case of a | |
| "Yes" answer: | |
| □ Có/ Yes □ Không/ No | |
| + Lợi nhuận sau thuế trong kỳ báo cáo có sự chênh lệch trước và sau kiểm toán từ 5% trở | |
| lên, chuyển từ lỗ sang lãi hoặc ngược lại (đối với BCTC được kiểm toán năm)/ Profit after tax in | |
| the reporting period has a difference before and after the audit of 5% or more, converted from | |
| loss to profit or vice versa (for audited financial statements in 2024): | |
| □ Có/ Yes ☑ Không/ No | |
| Văn bản giải trình trong trường hợp tích có/ Explanatory documents in case of a | |
| "Yes" answer: | |
| □ Có/ Yes □ Không/ No | |
| + Lợi nhuận sau thuế thu nhập doanh nghiệp tại Báo cáo kết quả kinh doanh của kỳ báo | |
| cáo có thay đổi từ 10% trở lên so với báo cáo cùng kỳ năm trước?/ The profit after corporate | |
| income tax in the business performance statement of the reporting period changes by 10% or more | |
| compared to the same period of the previous year? | 7/ |
| ☑ Có/Yes ☐ Không/No | 1 |
| Văn bản giải trình trong trường hợp tích có/ Explanatory documents in case of a | G |
| "Yes" answer: | N |
| ☑ Có/Yes ☐ Không/No | PI |
| + Lợi nhuận sau thuế trong kỳ báo cáo có bị lỗ, chuyển từ lãi ở báo cáo cùng kỳ năm trước | 1 |
| sang lỗ ở kỳ này hoặc ngược lại? / The profit after tax in the reporting period suffered a loss, | 0 |
| converted from profit in the same period last year to a loss in this period or vice versa? | |
| □ C6/Yes ☑ Không/No | |
| Văn bản giải trình trong trường hợp tích có/ Explanatory documents in case of a | |
| "Yes" answer: | |
| □ C6/Yes □ Không/No | |
| Thông tin này được công bố trên trang thông tin điện tử của Công ty vào ngày: 31/03/2025 tại | |
| đường dẫn/ This information was published on the Company's website on 31 March 2025 at the | |
| link: http://www.phongphucorp.com/shareholder/bao-cao-tai-chinh.html. | |
| Chúng tôi xin cam kết các thông tin công bố trên đây là đúng sự thật và hoàn toàn chịu trách nhiệm | 6 |
| trước pháp luật về nội dung thông tin công bố./ We hereby commit that the information published | |
| above is true and take full responsibility before the law for the content of the published | |
| information. Organization Pennescutative | |
| Đại diện tổ chức/ Organization Representative Người đại diện theo pháp luật/ Legal Representative | |
| (Ký, ghi rõ họ tên, chức vụ, đóng dấu) | |
| (Signature, full name, position, and company seal) | |
| TONG GIAM DÓC/ GENERAL DIRECTOR | |
| | |
| Z TổNG CÔNG TY C | |
| (* Cổ PHẨN) * | |
| N=\PHONG PHÚ/\$\ | |
| To be a second | |
| DU'ONG KHUÊ | |
| | |

CONSOLIDATED FINANCIAL STATEMENTS FOR THE FISCAL YEAR ENDED 31 DECEMBER 2024

PHONG PHU CORPORATION

CONTENTS

| | | | Page |
|----|--|---|---------|
| | | | |
| 1. | Contents | 2 | 1 |
| 2. | Statement of the Board of Directors | | 2 - 4 |
| 3. | Independent auditor's report | | 5 - 6 |
| 4. | Consolidated balance sheet as of 31 December 2024 | 4 | 7 - 10 |
| 5. | Consolidated income statement for the fiscal year ended 31 December 2024 | | 11 |
| 6. | Consolidated cash flow statement for the fiscal year ended 31 December 2024 | | 12 - 13 |
| 7. | Notes to the consolidated financial statements for the fiscal year ended 31 December 2024 | | 14 - 48 |
| 8. | Appendix | | 49 - 55 |

STATEMENT OF THE BOARD OF DIRECTORS

The Board of Directors of Phong Phu Corporation (hereinafter referred to as "the Corporation") presents this statement together with the Consolidated Financial Statements for the fiscal year ended 31 December 2024, including the Combined Financial Statements of the Corporation and the Financial Statements of the subsidiaries (hereinafter collectively referred to as "the Group").

Business highlights

Phong Phu Corporation is a company formed by equitizing the former State-owned company in line with the Decision No. 06/2007/QD-BCN dated 11 January 2007 of the Minister of Industry (now is the Ministry of Industry and Trade). The Corporation has been operating under the Business Registration Certificate No. 0301446006, which was registered for the first time on 20 February 2009 and amended for the 19th time on 20 January 2025, granted by Ho Chi Minh City Department of Planning and Investment.

Head office

Address

: No. 48 Tang Nhon Phu Street, Quarter 18, Tang Nhon Phu B Ward, Thu Duc City, Ho Chi

Minh City

- Tel.

: +84 (028) 3514 7340

- Fax

: +84 (028) 3840 6790

The Corporation's affiliates:

| Affiliates | Address | | |
|--|---|--|--|
| Branch of Phong Phu Corporation | No. 378 Minh Khai Street, Vinh Tuy Ward, Hai Ba | | |
| | Trung District, Hanoi City | | |
| Branch of Phong Phu Corporation in Nha Trang | Km1447, Vinh Phuong Commune, Nha Trang City, | | |
| | Khanh Hoa Province | | |
| Branch of Phong Phu Corporation in Da Lat - Du | No. 14 Nam Ky Khoi Nghia Street, Ward 1, Da Lat | | |
| Lys Hotel | City, Lam Dong Province | | |
| Branch of Phong Phu Corporation in Ninh | Hanh Tri Village, Quang Son Commune, Ninh Son | | |
| Thuan - Ninh Phu Fiber Factory | District, Ninh Thuan Province | | |
| Branch of Phong Phu Corporation in Da Nang | No. 34 Ong Ich Duong Street, Hoa Tho Dong Ward, | | |
| | Cam Le District, Da Nang City | | |

Principal business activities of the Corporation are:

- Manufacturing fibers, sewing thread, embroidery thread, woven cloth, towels, fabric, fibers, garments, readymade garments (excluding clothes, bleaching, dyeing, starching, printing and processing secondhand goods), packages (excluding scrap recycling, pulp production at the head office);
- Trading machines, spare parts used in garment and textile industries. Trading office equipment, electrical materials, machinery and equipment serving industrial production, checking and measuring system serving environmental experiment. Wholesaling electrical machinery and equipment, electrical materials (generators, electric motors, electric wires, equipment used in electronic boards). Wholesaling machinery and equipment, spare parts of agricultural machinery;
- Providing services of scientific researches and technology transfer;
- Breeding pigs (not at the head office);
- Afforesting and tending forest;
- Exploiting and processing forestal products;
- Executing, consulting, designing and installing civil-industrial and refrigerant electric system;
- Providing food and beverage services (not providing food and beverage service and games at the head office):
- Constructing infrastructures, industrial and urban parks, developing houses;
- Giving consulting and brokerage services in real estate;
- Kindergarten and primary education;
- Mechanical processing;
- Producing, distributing steam, hot water, air-conditioning;



STATEMENT OF THE BOARD OF DIRECTORS (cont.)

- Treating sewage;
- Providing interior decoration services;
- Providing advertising services;
- Retailing garments;
- Growing bulbs with starch content, sugar crane, tobacco including rustic tobacco, plants or crops in order to harvest thread or fiber, plants or crops with oil seeds or nuts containing oil, pepper, rubber, coffee, tea, bean of all types, ornamentals and flowers (not at the head office).

Board of Management and Executive Board

The Board of Management and the Executive Board of the Corporation during the year and as of the date of this statement include:

The Board of Management

| Full name | Position | Appointing/Re-appointing/Resigning date |
|----------------------------|----------|---|
| Mr. Tran Quang Nghi | Chairman | Re-appointed on 23 May 2024 |
| Mr. Duong Khue | Member | Re-appointed on 16 May 2024 |
| Mr. Pham Phu Chung | Member | Re-appointed on 16 May 2024 |
| Ms. Pham Minh Huong | Member | Re-appointed on 16 May 2024 |
| Ms. Bui Thi Thu | Member | Resigned on 16 May 2024 |
| Ms. Truong Thi Ngoc Phuong | Member | Appointed on 16 May 2024 |

The Supervisory Board

| Full name | Position | Appointing/Re-appointing/Resigning date |
|-----------------------|-------------------|---|
| Ms. Nguyen Thi My Le | Head of the Board | Re-appointed on 23 May 2024 |
| Ms. Vu Thi Thuy Duong | Member | Re-appointed on 16 May 2024 |
| Ms. Tran Lien Huu | Member | Resigned on 16 May 2024 |
| Mr. Le Hong Linh | Member | Appointed on 16 May 2024 |

The Executive Board

| Full name | Position | Appointing/Re-appointing date | |
|----------------------------|-------------------------|-------------------------------|--|
| Mr. Duong Khue | General Director | Appointed on 06 October 2020 | |
| Ms. Le Thi Hoang Trang | Deputy General Director | Appointed on 15 July 2022 | |
| Mr. Pham Phu Chung | Deputy General Director | Appointed on 07 October 2022 | |
| Mr. Ly Anh Tai | Deputy General Director | Appointed on 07 October 2022 | |
| Mr. Nguyen Van Nhiem | Chief Executive Officer | Re-appointed on 01 June 2019 | |
| Mr. Doan Kien | Chief Executive Officer | Appointed on 01 April 2021 | |
| Ms. Truong Thi Ngoc Phuong | Chief Executive Officer | Appointed on 15 July 2022 | |

Legal representative

The legal representative of the Corporation during the year and as of the date of this statement is Mr. Duong Khue – General Director (appointed on 06 October 2020).


Auditors

A&C Auditing and Consulting Co., Ltd. has been appointed to perform the audit on the Group's Consolidated Financial Statements for the fiscal year ended 31 December 2024.

Responsibilities of the Board of Directors

The Board of Directors of the Corporation is responsible for the preparation of the Consolidated Financial Statements to give a true and fair view of the consolidated financial position, the consolidated financial performance and the consolidated cash flows of the Group during the year. In order to prepare these Consolidated Financial Statements, the Board of Directors must:

A46000 CÔNG PHẨN IG PH



- select appropriate accounting policies and apply them consistently;
- · make judgments and estimates reasonably and prudently;
- state clearly whether the accounting standards applied to the Group are followed or not, and all the
 material differences from these standards are disclosed and explained in the Consolidated Financial
 Statements;
- prepare the Consolidated Financial Statements of the Group on the going-concern basis, except for the cases that the going-concern assumption is considered inappropriate;
- design and implement effectively the internal control system to minimize the risks of material misstatements due to frauds or errors in the preparation and presentation of the Consolidated Financial Statements.

The Board of Directors hereby ensures that all the proper accounting books of the Group have been fully recorded and can fairly reflect the financial position of the Group at any time, and that all the accounting books have been prepared in compliance with the applicable Vietnamese Accounting System. The Board of Directors is also responsible for protecting the Group's assets, and consequently has taken appropriate measures to prevent and to detect frauds and other irregularities.

y g f f e

The Board of Directors hereby commits to the compliance with the aforementioned requirements in preparation of the Consolidated Financial Statements.

Approval of the Financial Statements

The Board of Directors of the Corporation hereby approves the accompanying Consolidated Financial Statements, which give a true and fair view of the consolidated financial position as of 31 December 2024 of the Group, its consolidated financial performance and its consolidated cash flows for the fiscal year then ended, in conformity with the Vietnamese Accounting Standards, the Vietnamese Enterprise Accounting System and relevant statutory requirements on the preparation and presentation of the Consolidated Financial Statements.

of this think

Tổng công TY CO PHẨN PHONG PHÚ

Duong Khue General Director

Date: 30 March 2025

A&C AUDITING AND CONSULTING CO., LTD.

Head Office : 02 Truong Son St., Ward 2, Tan Binh Dist., Ho Chi Minh City, Vietnam

Branch in Ha Noi : 40 Giang Vo St., Dong Da Dist., Ha Noi City, Vietnam

Branch in Nha Trang : Lot STH 064 01 St No 13 Le Hoop Phono III lithan Area Physo Hai Ward Nha

Branch in Nha Trang: Lot STH 06A.01, St. No.13, Le Hong Phong Il Urban Area, Phuoc Hai Ward, Nha Trang City, Vietnam Tel: +84 (0258) 246 5151 ktv.nt@a-c.com.vn

Branch in Can Tho : I5-13 Vo Nguyen Giap St., Cai Rang Dist., Can Tho City, Vietnam Tel: +84 (0292) 376 4995 ktv.ct@a-c.com.vn

Tel: +84 (028) 3547 2972 kttv@a-c.com.vn
Tel: +84 (024) 3736 7879 kttv.hn@a-c.com.vn
Tel: +84 (0258) 246 5151 kttv.nt@a-c.com.vn
Tel: +84 (0292) 376 4995 kttv.ct@a-c.com.vn



www.a-c.com.vn

No. 1.0848/25/TC-AC

INDEPENDENT AUDITOR'S REPORT

To: THE SHAREHOLDERS, THE BOARD OF MANAGEMENT AND THE BOARD OF DIRECTORS PHONG PHU CORPORATION

We have audited the accompanying Consolidated Financial Statements of Phong Phu Corporation (hereinafter referred to as "the Corporation") and its subsidiaries (hereinafter collectively called "the Group"), which were prepared on 29 March 2025 (from page 07 to page 55) including the Consolidated Balance Sheet as of 31 December 2024, the Consolidated Income Statement, the Consolidated Cash Flow Statement for the fiscal year then ended and the Notes to the Consolidated Financial Statements.

Responsibility of the Board of Directors

The Board of Directors of the Corporation is responsible for the preparation, true and fair presentation of the Consolidated Financial Statements of the Group in accordance with the Vietnamese Accounting Standards, the Vietnamese Enterprise Accounting System and relevant statutory requirements on the preparation and presentation of the Consolidated Financial Statements; and responsible for such internal control as the Board of Directors determines necessary to enable the preparation and presentation of the Consolidated Financial Statements to be free from material misstatement, whether due to fraud or error.

Responsibility of Auditors

Our responsibility is to express an opinion on these Consolidated Financial Statements based on our audit. We conducted our audit in accordance with Vietnamese Standards on Auditing. Those standards require that we comply with ethical standards and requirements and plan and perform the audit to obtain assurance about whether the Consolidated Financial Statements of the Group are free from material misstatement.

An audit involves performing procedures to obtain audit evidence about the amounts and disclosures in the Consolidated Financial Statements. The procedures selected depend on the auditor's judgment, including the assessment of the risks of material misstatement of the Consolidated Financial Statements, whether due to fraud or error. In making those risk assessments, the auditor considers internal control relevant to the preparation and true and fair presentation of the Consolidated Financial Statements in order to design audit procedures that are appropriate in the circumstances, but not for the purpose of expressing an opinion on the effectiveness of the internal control. An audit also includes evaluating the appropriateness of accounting policies used and the reasonableness of accounting estimates made by the Board of Directors, as well as evaluating the overall presentation of the Consolidated Financial Statements.

We believe that the audit evidence we have obtained is sufficient and appropriate to provide a basis for our audit opinion.

Opinion of Auditors

In our opinion, the Consolidated Financial Statements give a true and fair view, in all material respects, of the consolidated financial position as of 31 December 2024 of the Group, its consolidated financial performance and its consolidated cash flows for the fiscal year then ended, in conformity with the Vietnamese Accounting Standards, the Vietnamese Enterprise Accounting System and relevant statutory requirements on the preparation and presentation of the Consolidated Financial Statements.



Emphasis of matter

Without qualifying our opinion above, we would like to draw the readers' attention to the followings:

- As presented at Note No. VIII.7 in the Notes to the Consolidated Financial Statements regarding the transfer of Residential Area project in Phuoc Long B Ward, Thu Duc City, Ho Chi Minh City between Saigon Agriculture Incorporation and the Corporation. The Corporation accordingly appropriated provision for loss payable to Saigon Agriculture Incorporation on the basis of the loss determined at the transfer date under the Judgment dated 18 December 2021 and the Appellate Judgments dated 08, 09 and 15 June 2022 of the People's Court of Ho Chi Minh City. Currently, the Corporation and Saigon Agriculture Incorporation are waiting for guidance on resolving civil issues (if any) arising from the cancellation of the project transfer contract between the involved parties in accordance with the applicable laws.
- The Corporation received the Notices of Ho Chi Minh City Tax Department and Ho Chi Minh City Department of Natural Resources and Environment regarding the determination of land leasing rate applicable to the period from 10 April 2017 to 31 December 2024 as well as the land areas and the land use purposes corresponding to each land area and location of land leased by the Corporation (see Note No. VIII.1). Currently, the Corporation has not received any official notices from Tax Department regarding the payments of land rental to the State Budget, these amounts accordingly have not been recognized in the Consolidated Financial Statements.

For and on behalf of

A&C Auditing and Consulting Co., Ltd.

CÔNG TY TRÁCH NHIỆM HỮU HẠN

* KIÊM TOÁN VÀ TƯ NÂM

Hoang Thai Vuong

Partner

Audit Practice Registration Certificate No. 2129-2023-008-1 Authorized Signatory

Ho Chi Minh City, 30 March 2025

Nguyen Thi Phuoc Tien

Auditor

Audit Practice Registration Certificate No. 1199-2023-008-1

Address: No. 48 Tang Nhon Phu Street, Quarter 18, Tang Nhon Phu B Ward, Thu Duc City, Ho Chi Minh City CONSOLIDATED FINANCIAL STATEMENTS

For the fiscal year ended 31 December 2024

CONSOLIDATED BALANCE SHEET

As of 31 December 2024

Unit: VND

| | ITEMS | Code | Note _ | Ending balance | Beginning balance |
|------------|--|------------|-------------|-------------------|-------------------|
| A - | CURRENT ASSETS | 100 | | 1.766.586.086.522 | 1.657.799.775.904 |
| I. | Cash and cash equivalents | 110 | V.1 | 123.279.779.901 | 74.073.059.413 |
| 1. | Cash | 111 | | 72.679.779.901 | 67.797.035.859 |
| 2. | Cash equivalents | 112 | | 50.600.000.000 | 6.276.023.554 |
| II. | Short-term financial investments | 120 | | 546.189.593.362 | 490.656.983.597 |
| 1. | Trading securities | 121 | | | 3≚0 |
| 2. | Provisions for devaluation of trading securities | 122 | | | |
| 3. | Held-to-maturity investments | 123 | V.2a | 546.189.593.362 | 490.656.983.597 |
| III. | Short-term receivables | 130 | | 489.715.825.856 | 495.303.760.934 |
| 1. | Short-term trade receivables | 131 | V.3 | 437.727.287.214 | 374.560.508.379 |
| 2. | Short-term prepayments to suppliers | 132 | V.4 | 21.623.063.707 | 8.220.335.833 |
| 3. | Short-term inter-company receivables | 133 | | | |
| 4. | Receivables according to the progress of construction | 124 | | s _1 | <u> </u> |
| 020 | contract | 134 | | | |
| 5. | Receivables for short-term loans | 135 | V.5a | 54.837.551.162 | 136.997.473.022 |
| 6. | Other short-term receivables | 136 137 | v.5a V.6 | (24.486.403.454) | (25.111.525.365) |
| 7. 8. | Allowance for short-term doubtful debts Deficit assets for treatment | 137 | ٧.٥ | 14.327.227 | 636.969.065 |
| IV. | Inventories | 140 | | 601.007.721.345 | 595.755.494.721 |
| 1. | Inventories | 141 | V.7 | 607.962.909.452 | 605.029.837.217 |
| 2. | Allowance for devaluation of inventories | 149 | V.7 | (6.955.188.107) | (9.274.342.496) |
| v. | Other current assets | 150 | | 6.393.166.058 | 2.010.477.239 |
| 1. | Short-term prepaid expenses | 151 | V.8a | 1.467.153.797 | 1.166.896.503 |
| 2. | Deductible VAT | 152 | | 4.718.243.246 | 635.811.721 |
| 3. | Taxes and other receivables from the State | 153 | V.17 | 207.769.015 | 207.769.015 |
| 4. | Trading Government bonds | 154 | | | |
| 5. | Other current assets | 155 | 35 | | 11 |

Address: No. 48 Tang Nhon Phu Street, Quarter 18, Tang Nhon Phu B Ward, Thu Duc City, Ho Chi Minh City CONSOLIDATED FINANCIAL STATEMENTS

For the fiscal year ended 31 December 2024

Consolidated Balance Sheet (cont.)

| | ITEMS | Code | Note _ | Ending balance | Beginning balance |
|------|---|------|--------|---------------------|---------------------|
| В- | NON-CURRENT ASSETS | 200 | | 1.812.465.966.813 | 1.880.979.683.897 |
| I. | Long-term receivables | 210 | | 3.940.070.645 | 1.948.001.131 |
| 1. | Long-term trade receivables | 211 | 63 | | * |
| 2. | Long-term prepayments to suppliers | 212 | | | 2 |
| 3. | Working capital in affiliates | 213 | | | <u>=</u> |
| 4. | Long-term inter-company receivables | 214 | | • | - |
| 5. | Receivables for long-term loans | 215 | | • | W000004 M00000000 |
| 6. | Other long-term receivables | 216 | V.5b | 3.940.070.645 | 1.948.001.131 |
| 7. | Allowance for long-term doubtful debts | 219 | | | = |
| II. | Fixed assets | 220 | | 1.054.372.239.697 | 1.139.015.542.078 |
| 1. | Tangible fixed assets | 221 | V.9 | 942.578.952.394 | 1.045.043.899.121 |
| - | Historical cost | 222 | | 2.287.317.961.521 | 2.301.518.088.117 |
| - | Accumulated depreciation | 223 | | (1.344.739.009.127) | (1.256.474.188.996) |
| 2. | Financial leased assets | 224 | V.10 | 111.684.730.902 | 93.851.024.744 |
| - | Historical cost | 225 | | 122.118.650.662 | 100.459.854.557 |
| - | Accumulated depreciation | 226 | | (10.433.919.760) | (6.608.829.813) |
| 3. | Intangible fixed assets | 227 | V.11 | 108.556.401 | 120.618.213 |
| 8 | Initial cost | 228 | | 583.927.273 | 583.927.273 |
| - | Accumulated amortization | 229 | | (475.370.872) | (463.309.060) |
| III. | Investment property | 230 | | | |
| - | Historical costs | 231 | | - | |
| *** | Accumulated depreciation | 232 | | | |
| IV. | Long-term assets in process | 240 | | 6.882.372.470 | 1.703.961.819 |
| 1. | Long-term work in process | 241 | | · · | |
| 2. | Construction-in-progress | 242 | V.12 | 6.882.372.470 | 1.703.961.819 |
| v. | Long-term financial investments | 250 | | 723.048.832.989 | 715.157.944.519 |
| 1. | Investments in subsidiaries | 251 | | | • |
| 2. | Investments in joint ventures and associates | 252 | V.2b | 650.156.006.561 | 631.403.652.016 |
| 3. | Investments in other entities | 253 | V.2c | 105.929.737.637 | 105.929.737.637 |
| 4. | Provisions for devaluation of long-term financial investments | 254 | V.2c | (33.036.911.209) | (22.175.445.134) |
| 5. | Held-to-maturity investments | 255 | | | |
| VI. | Other non-current assets | 260 | | 24.222.451.012 | 23.154.234.350 |
| 1. | Long-term prepaid expenses | 261 | V.8b | 17.333.312.671 | 12.328.445.529 |
| 2. | Deferred income tax assets | 262 | V.13 | | |
| 3. | Long-term components and spare parts | 263 | | - 1 | - |
| 4. | Other non-current assets | 268 | | | = |
| 5. | Goodwill | 269 | V.14 | 6.889.138.341 | 10.825.788.821 |
| | TOTAL ASSETS | 270 | , 8 | 3.579.052.053.335 | 3.538.779.459.801 |

Address: No. 48 Tang Nhon Phu Street, Quarter 18, Tang Nhon Phu B Ward, Thu Duc City, Ho Chi Minh City CONSOLIDATED FINANCIAL STATEMENTS

For the fiscal year ended 31 December 2024

Consolidated Balance Sheet (cont.)

| | ITEMS | Code | Note | Ending balance | Beginning balance |
|----|--|------|---------|--|---|
| C | - LIABILITIES | 300 | | 1.695.033.301.995 | 1.805.267.530.477 |
| I. | Current liabilities | 310 | | 1.072.855.779.140 | 1.209.790.239.271 |
| 1. | | 311 | V.15 | 264.768.227.637 | 262.271.396.369 |
| 2. | 4 | 312 | V.16 | 138.987.307.686 | 137.439.253.933 |
| 3. | | 313 | V.17 | 5.121.241.541 | 153.081.698.222 |
| 4. | (3) | 314 | V.18 | 68.112.150.907 | 61.778.793.622 |
| 5. | | 315 | V.19 | 10.383.298.588 | 8.423.087.802 |
| 6. | | 316 | | () | - 1 |
| 7. | | | | | |
| /- | contracts | 317 | | 95 | -) |
| 8. | Short-term unearned revenue | 318 | V.20a | 4.029.941.115 | 3.440.009.981 |
| 9. | | 319 | V.21a,c | 131.157.198.322 | 103.246.176.287 |
| | Short-term borrowings and financial leases | 320 | V.22a,c | 374.262.338.235 | 402.583.798.387 |
| | Provisions for short-term payables | 321 | V.23 | 62.473.188.366 | 62.473.188.366 |
| | 2. Bonus and welfare funds | 322 | V.24 | 13.560.886.743 | 15.052.836.302 |
| | 3. Price stabilization fund | 323 | | · | • |
| | 4. Trading Government bonds | 324 | | 3 350 ⁻⁷ | - |
| I | Non-current liabilities | 330 | | 622.177.522.855 | 595.477.291.206 |
| 1 | • | 331 | |): | æ. |
| 2 | | 332 | | T | : # 0 |
| 3 | | 333 | | 200 | |
| 4 | | 334 | | | - 1 1 1 1 1 1 1 1 1 1 1 1 1 1 1 1 1 1 1 |
| 5 | | 335 | | - | 5 |
| 6 | | 336 | V.20b | 20.497.647.770 | 24.487.076.071 |
| 7 | 하다 - ^ 전쟁에서 발표 이렇게 나를 함께 작가하다면 하다 보고 있었다면 하다 하다 하다 | 337 | V.21b,c | 13.891.296.000 | 9.926.000.000 |
| 8 | A CONTRACTOR OF THE PROPERTY O | 338 | V.22b,c | 587.788.579.085 | 561.064.215.135 |
| 9 | | 339 | #4 | (and the second | 1 |
| 13 | Preferred shares | 340 | 6 | | |
| | Deferred income tax liability | 341 | | 7 ₩ | ± 5 4 |
| | Provisions for long-term payables | 342 | | 997 | 19 4 0 |
| | Science and technology development fund | 343 | | | |
| | | | | | |

Address: No. 48 Tang Nhon Phu Street, Quarter 18, Tang Nhon Phu B Ward, Thu Duc City, Ho Chi Minh City CONSOLIDATED FINANCIAL STATEMENTS

For the fiscal year ended 31 December 2024

Consolidated Balance Sheet (cont.)

| | ITEMS | Code | Note _ | Ending balance | Beginning balance |
|-----------------|--|------|--------|--|-------------------|
| D | - OWNER'S EQUITY | 400 | | 1.884.018.751.340 | 1.733.511.929.324 |
| I. | Owner's equity | 410 | | 1.884.018.751.340 | 1.733.511.929.324 |
| 1. | Owner's capital | 411 | V.25 | 746.708.910.000 | 746.708.910.000 |
| _ | Ordinary shares carrying voting rights | 411a | | 746.708.910.000 | 746.708.910.000 |
| - | Preferred shares | 411b | | THE CHANGE AND THE CH | |
| 2. | Share premiums | 412 | V.25 | 32.368.276.001 | 32.368.276.001 |
| 3. | Bond conversion options | 413 | | | - |
| 4. | | 414 | | • | - |
| 5. | Signature en la semi-en Calanda Cara a Lucia - processo de la Calanda Cara de Calanda Cara de | 415 | | 19#1 | - / |
| 6. | CHILDRAN COLORS COMPANIES COLORS COLO | 416 | | | = |
| 7. | | 417 | | | <u>-</u> \ |
| 8. | - II | 418 | V.25 | 512.396.290.709 | 471.023.935.263 |
| 9. | | 419 | | | 44 |
| 10 | | 420 | | 4 | |
| 11 | . Retained earnings | 421 | V.25 | 554.897.813.293 | 453.080.475.331 |
| 7.4 | Retained earnings accumulated | | | | |
| | to the end of the previous period | 421a | | 331.548.575.510 | 453.080.475.331 |
|)) | Retained earnings of the current period | 421b | | 223.349.237.783 | · · |
| 12 | A STATE OF THE PROPERTY OF THE | 422 | | | -// |
| 13 | | 429 | V.25 | 37.647.461.337 | 30.330.332.729 |
| | | | | | |
| II | . Other sources and funds | 430 | | | - \\ |
| 1. | Sources of expenditure | 431 | | 1 2 | |
| 2. | | 432 | | ă | |
| | TOTAL LIABILITIES AND OWNER'S EQUITY | 440 | - | 3.579.052.053.335 | 3.538.779.459.801 |

Anvio

Tran Lan Anh Preparer _aau

Le Thi Tu Anh Chief Accountant TổNG CÔNG TY CO PHẦN PHONG PHÚ

Duong Khue General Director

Address: No. 48 Tang Nhon Phu Street, Quarter 18, Tang Nhon Phu B Ward, Thu Duc City, Ho Chi Minh City CONSOLIDATED FINANCIAL STATEMENTS

For the fiscal year ended 31 December 2024

CONSOLIDATED INCOME STATEMENT

For the fiscal year ended 31 December 2024

Unit: VND

| | ITEMS | Code | Note _ | Current year | Previous year |
|-----|--|------|---------|-------------------|-------------------|
| 1. | Revenue from sales of goods and provisions of services | 01 | VI.1 | 2.238.054.501.804 | 1.754.522.756.502 |
| 2. | Revenue deductions | 02 | VI.2 | 5.377.071.122 | 5.141.359.865 |
| 3. | Net revenue | 10 | | 2.232.677.430.682 | 1.749.381.396.637 |
| 4. | Cost of sales | 11 | VI.3 | 1.803.527.972.601 | 1.401.637.434.862 |
| 5. | Gross profit | 20 | | 429.149.458.081 | 347.743.961.775 |
| 6. | Financial income | 21 | VI.4 | 48.549.589.677 | 43.283.518.454 |
| 7. | Financial expenses | 22 | VI.5 | 103.476.344.756 | 87.735.875.529 |
| • | In which: Loan interest expenses | 23 | | 54.671.580.549 | 59.352.205.703 |
| 8. | Gain or loss in joint ventures, associates | 24 | V.2b | 352.006.941.295 | 320.268.114.578 |
| 9. | Selling expenses | 25 | VI.6 | 88.390.177.071 | 77.059.549.951 |
| 10. | General and administration expenses | 26 | VI.7 | 258.205.156.184 | 221.824.872.170 |
| 11. | Net operating profit | 30 | | 379.634.311.042 | 324.675.297.157 |
| 12. | Other income | 31 | VI.8 | 8.896.409.854 | 124.867.296 |
| 13. | Other expenses | 32 | VI.9 | 4.507.003.474 | 5.065.667.225 |
| 14. | Other profit/(loss) | 40 | | 4.389.406.380 | (4.940.799.929) |
| 15. | Total accounting profit before tax | 50 | * | 384.023.717.422 | 319.734.497.228 |
| 16. | Current income tax | 51 | V.17 | 3.482.742.573 | 2.991.362.446 |
| 17. | Deferred income tax | 52 | | | |
| 18. | Profit after tax | 60 | | 380.540.974.849 | 316.743.134.782 |
| 10 | Profit after tay of the Parent Company | 61 |) | 373.773.464.227 | 311,362,639,035 |
| 19. | Profit after tax of the Parent Company | | | 6 | |
| 20. | Profit after tax of non-controlling shareholders | 62 | | 6.767.510.622 | 5.380.495.747 |
| 21. | Basic earnings per share | 70 | VI.10 = | 4.507 | 3.865 |
| 22. | Diluted earnings per share | 71 | VI.10 = | 4.507 | 3.865 |

030144600 Ho Chi Minh City, 29 March 2025

TổNG CÔNG T Cổ PHẨN

Le Thi Tu Anh **Chief Accountant**

Duong Khue **General Director**

Tran Lan Anh Preparer

Address: No. 48 Tang Nhon Phu Street, Quarter 18, Tang Nhon Phu B Ward, Thu Duc City, Ho Chi Minh City CONSOLIDATED FINANCIAL STATEMENTS
For the fiscal year ended 31 December 2024

CONSOLIDATED CASH FLOW STATEMENT

(Indirect method)
For the fiscal year ended 31 December 2024

Unit: VND

. V

| | ITEMS | Code | Note _ | Current year | Previous year |
|-----|---|------|--|--|-------------------|
| I. | Cash flows from operating activities | | | | F |
| 1. | Profit before tax | 01 | | 384.023.717.422 | 319.734.497.228 |
| 2. | Adjustments | | | | |
| - | Depreciation/(Amortization) of fixed assets and | | V.9, V.10, | | |
| | investment properties | 02 | V.11, V.14 | 142.536.047.428 | 138.365.572.429 |
| | Provisions and allowances | 03 | V.2c, V.6, V.7 | 7.917.189.774 | 1.845.909.599 |
| | Exchange gain/(loss) due to revaluation of | | | | |
| | monetary items in foreign currencies | 04 | VI.5 | 22.263.262.240 | 16.843.485.309 |
| - | Gain/(loss) from investing activities | | V.2b, VI.4, | | |
| | | 05 | VI.8, VI.9 | (389.500.584.275) | (352.240.488.747) |
| | Interest expenses | 06 | VI.5 | 54.671.580.549 | 59.352.205.703 |
| | Others | 07 | | • | - |
| 3. | Operating profit before | | | | |
| | changes of working capital | 08 | | 221.911.213.138 | 183.901.181.521 |
| | Increase/(decrease) of receivables | 09 | į. | 7.020.214.001 | (45.204.322.300) |
| | Increase/(decrease) of inventories | 10 | | (2.933.072.235) | 7.331.825.853 |
| - | Increase/(decrease) of payables | 11 | | (108.272.346.371) | 108.357.688.246 |
| | Increase/(decrease) of prepaid expenses | 12 | | (5.305.124.436) | 1.793.143.538 |
| | Increase/(decrease) of trading securities | 13 | | | |
| | Interest paid | | V.19, V.21a, | | |
| | moreov pane | 14 | V.22, VI.5, VII | (57.717.261.062) | (65.692.256.306) |
| | Corporate income tax paid | 15 | V.17 | (3.874.434.936) | (2.539.266.395) |
| - | Other cash inflows | 16 | | | - |
| - | Other cash outflows | 17 | V.24, V.25 | (43.608.577.086) | (31.897.121.832) |
| | | 200 | | | |
| | Net cash flows from operating activities | 20 | . II * | 7.220.611.013 | 156.050.872.325 |
| II. | Cash flows from investing activities | T. | | | |
| 1. | Purchases and construction of fixed assets | | V.10, V.12, | | |
| | and other non-current assets | 21 | V.22, VII | (63.330.341.320) | (62.870.816.506) |
| 2. | Proceeds from disposals of fixed assets | | The second secon | W TATION THE PROPERTY OF THE P | |
| | and other non-current assets | 22 | V.9, VI.8, | 5.811.673.494 | 9.618.307.947 |
| 3. | Cash outflow for lending, buying debt instruments | | | | |
| | of other entities | 23 | V.2a | (1.014.189.593.362) | (938.286.972.597) |
| 4. | Cash recovered from lending, selling debt instruments | | In venezos | 1000 Marketing 2000 | |
| | of other entities | 24 | V.2a | 958.656.983.597 | 720.629.989.000 |
| 5. | Investments in other entities | 25 | V.2b | (21.591.240.000) | |
| 6. | Withdrawals of investments in other entities | 26 | | = 3€. | |
| 7. | Interest earned, dividends and profits received | 0202 | V.2b, V.5a, | 201 151 525 225 | 160 065 516 500 |
| | | 27 | VI.4, VII | 391.171.737.227 | 460.865.516.582 |
| | Net cash flows from investing activities | 30 | | 256.529.219.636 | 189.956.024.426 |

Address: No. 48 Tang Nhon Phu Street, Quarter 18, Tang Nhon Phu B Ward, Thu Duc City, Ho Chi Minh City CONSOLIDATED FINANCIAL STATEMENTS

For the fiscal year ended 31 December 2024

Consolidated Cash Flow Statement (cont.)

| | ITEMS | Code | Note | Current year | Previous year |
|----|--|------|------------|---------------------|-------------------|
| 11 | I. Cash flows from financing activities | | 紅 | | |
| 4 | Proceeds from issuing stocks and conital contributions | | 1.8 | | |
| 1. | Proceeds from issuing stocks and capital contributions from owners | 31 | | | |
| 2. | | 31 | | | |
| ۷. | of stocks already issued | 32 | | <u>-</u> | |
| 3. | | 33 | V.22 | 1.036.972.956.926 | 749.222.852.583 |
| 4. | | 34 | V.22 | (1.072.862.872.819) | (770.860.085.257) |
| 5. | Payments for financial leased assets | 35 | V.22 | (22.518.654.105) | (66.992.823.059) |
| 6. | Dividends and profit paid to the owners | 36 | V.21, V.25 | (157.974.609.475) | (255.713.371.765) |
| | Net cash flows from financing activities | 40 | | (216.383.179.473) | (344.343.427.498) |
| | Net cash flows during the year | 50 | | 47.366.651.176 | 1.663.469.253 |
| | Beginning cash and cash equivalents | 60 | V.1 | 74.073.059.413 | 72.369.002.941 |
| | Effects of fluctuations in foreign exchange rates | 61 | | 1.840.069.312 | 40.587.219 |
| | Ending cash and cash equivalents | 70 | V.1 | 123.279.779.901 | 74.073.059.413 |

Tran Lan Anh

Preparer

Le Thi Tu Anh Chief Accountant TổNG CÔNG TY CÔ PHẨN
PHONG PHÚ

Duong Khue General Director

Address: No. 48 Tang Nhon Phu Street, Quarter 18, Tang Nhon Phu B Ward, Thu Duc City, Ho Chi Minh City CONSOLIDATED FINANCIAL STATEMENTS
For the fiscal year ended 31 December 2024

NOTES TO THE CONSOLIDATED FINANCIAL STATEMENTS

For the fiscal year ended 31 December 2024

I. GENERAL INFORMATION

1. Investment form

Phong Phu Corporation (hereinafter referred to as "the Corporation" or "the Parent Company") is a joint stock company.

2. Operating fields

The Corporation operates in different fields.

3. Principal business activities

The principal business activities of the Corporation are manufacturing and trading fibers, cloth, towels, sewing thread, embroidery thread, garments and fashion clothes (excluding bleaching, dyeing, starching and printing on the textile, sewed, knitted products, processing second-hand goods); trading chemicals and dye (excluding chemicals of high toxicity); trading machines, equipment, materials and spare parts serving textile – dyeing – garment industries; trading silk, thread, textile fibers and garments, etc.

4. Normal operating cycle

The normal operating cycle of the Corporation is within 12 months.

5. Structure of the Group

The Group includes the Parent Company and 2 subsidiaries controlled by the Parent Company. These subsidiaries are consolidated in these Consolidated Financial Statements.

5a. List of subsidiaries to be consolidated

| Subsidiary | Address | Principal business activities | contribution rate | Benefit rate | Voting rate |
|--|--|--|----------------------|-----------------|-------------|
| Phong Phu Home Textile Joint Stock Company (formerly known as Quang Phu Textile and Garment Joint Stock Company) | Hanh Tri Village, Quang Son Commune, Ninh Son District, Ninh Thuan Province | Manufacturing, trading cotton, fibers, fabric, garments; trading chemicals, dye, machinery and equipment of textile and garment industries | 90% | 90% | 90% |
| Nam Duong Phu Joint Stock Company (*) | No. 48 Tang Nhon Phu Street, Tang Nhon Phu B Ward, Thu Duc City, Ho Chi Minh City | Manufacturing, trading cotton, fibers | 96,28% | 96,28% | 97,97% |

(*) According to the Charter of Nam Duong Phu Joint Stock Company, the Corporation invests in Nam Duong Phu Joint Stock Company at the voting rate and benefit rate of 48% and Phong Phu Home Textile Joint Stock Company invests in Nam Duong Phu Joint Stock Company at the voting rate and benefit rate of 10%. As of the balance sheet date, the shareholders of Nam Duong Phu Joint Stock Company have not fully contributed the registered charter capital; therefore, the Group's voting rate and benefit rate in Nam Duong Phu Joint Stock Company are corresponding to the actual contribution rate of 96,28%.





Address: No. 48 Tang Nhon Phu Street, Quarter 18, Tang Nhon Phu B Ward, Thu Duc City, Ho Chi Minh City CONSOLIDATED FINANCIAL STATEMENTS

For the fiscal year ended 31 December 2024

Notes to the Consolidated Financial Statements (cont.)

5b. List of associates reflected in the Consolidated Financial Statements usinh the equity method

| | | | Owner | ship rate | Voting rate | |
|---|--|---|----------------|-------------------|----------------|-------------------|
| Associates | Address | Principal business activities | Ending balance | Beginning balance | Ending balance | Beginning balance |
| Coats Phong Phu Limited Liability Company | No. 48 Tang Nhon Phu Street, Tang Nhon Phu B Ward, Thu Duc City, Ho Chi Minh City | Manufacturing and trading cotton, fibers | 35,65% | 35,65% | 35,65% | 35,65% |
| HUD Saigon Housing and Urban Development Investment Joint Stock Company | No. 159 Dien Bien Phu Street, Ward 15, Binh Thanh District, Ho Chi Minh City | Investing, constructing and trading real estate | 21,51% | 21,51% | 21,51% | 21,51% |
| Dalat Garment Joint- Stock Company | No. 09 Phu Dong Thien Vuong Street, Da Lat City, Lam Dong Province | Manufacturing and trading garments, materials, machinery and equipment used in garment and textile industries | 40,00% | 40,00% | 40,00% | 40,00% |
| Phong Phu - Daewon - Thu Duc Housing Development Corporation | No. 378 Minh Khai Street, Vinh Tuy Ward, Hai Ba Trung District, Hanoi City | Trading real estate, land use right of owners, users or lessees | 47,64% | 47,64% | 47,64% | 47,64% |
| Phong Phu Trading & Investment Promotion Corporation | No. 168B Bui Thi Xuan Street, Pham Ngu Lao Ward, District 1, Ho Chi Minh City | | 31,71% | 31,71% | 34,74% | 34,74% |
| Dong Nam Textile Joint Stock Company | No. 727 Au Co Street, Tan Thanh Ward, Tan Phu District, Ho Chi Minh City | Manufacturing textile products | 35,99% | 35,99% | 35,99% | 35,99% |
| Nha Trang Textile & Garment Joint Stock | Vinh Phuong Commune, Nha Trang City, Khanh Hoa | Manufacturing textile products | | | | |
| Company | Province | : mouseoutheratturesessates | 23,89% | 23,89% | 23,89% | 23,89% |

6. Statement of information comparability on the Consolidated Financial Statements

The corresponding figures in the previous year can be comparable with those in the current year.

7. Headcount

As of the balance sheet date, the Group's headcount is 1.983 (headcount at the beginning of the year: 1.937).

II. FISCAL YEAR AND ACCOUNTING CURRENCY

1. Fiscal year

The fiscal year of the Group is from 01 January to 31 December annually.

2. Accounting currency unit

The accounting currency unit is Vietnamese Dong (VND) because transactions of the Group are primarily made in VND.

Address: No. 48 Tang Nhon Phu Street, Quarter 18, Tang Nhon Phu B Ward, Thu Duc City, Ho Chi Minh City CONSOLIDATED FINANCIAL STATEMENTS

For the fiscal year ended 31 December 2024

Notes to the Consolidated Financial Statements (cont.)

III. ACCOUNTING STANDARDS AND SYSTEM

1. Accounting System

The Group companies apply the Vietnamese Accounting Standards, the Vietnamese Enterprise Accounting System, which were issued together with the Circular No. 200/2014/TT-BTC dated 22 December 2014 guiding the Vietnamese Enterprise Accounting System, the Circular No. 53/2016/TT-BTC dated 21 March 2016, the Circular No. 202/2014/TT-BTC dated 22 December 2014 guiding presentation and preparation of the Consolidated Financial Statements as well as other Circulars guiding implementation of the Vietnamese Accounting Standards of the Ministry of Finance in preparation and presentation of the Consolidated Financial Statements.

2. Statement of the compliance with the Accounting Standards and System

The Board of Directors ensures to follow all the requirements of the Vietnamese Accounting Standards, the Vietnamese Enterprise Accounting System, which were issued together with the Circular No. 200/2014/TT-BTC dated 22 December 2014, the Circular No. 53/2016/TT-BTC dated 21 March 2016, the Circular No. 202/2014/TT-BTC dated 22 December 2014 as well as other Circulars guiding implementation of the Vietnamese Accounting Standards of the Ministry of Finance in preparation and presentation of the Consolidated Financial Statements.

IV. ACCOUNTING POLICIES

1. Accounting convention

The Consolidated Financial Statements are prepared on the accrual basis (except for the information related to cash flows).

2. Consolidation bases

The Consolidated Financial Statements include the Combined Financial Statements of the Parent Company and the Financial Statements of its subsidiaries. A subsidiary is an enterprise that is controlled by the Parent Company. The control exists when the Parent Company has the power to directly or indirectly govern the financial and operating policies of the subsidiaries to obtain economic benefits from their activities. In determining the control power, the potential voting right arising from options or debt and capital instruments that can be converted into common shares as of the balance sheet date should also be taken into consideration.

The financial performance of subsidiaries, which are acquired or disposed during the year, is included in the Consolidated Income Statement from the date of acquisition or disposal of investments in those subsidiaries.

The Financial Statements of the Parent Company and those of subsidiaries used for consolidation are prepared in the same accounting period and apply consistently accounting policies to the same types of transactions and events in similar circumstances. In the case that the accounting policy of a subsidiary is different from the accounting policy applied consistently in the Group, the Financial Statements of that subsidiary will be properly adjusted before being used for the preparation of the Consolidated Financial Statements.

Intra-group balances in the Balance Sheet and intra-group transactions and unrealized profits resulting from these transactions must be completely eliminated. Unrealized losses resulting from intra-group transactions are also eliminated unless costs cannot be recovered.

ÊM T

Address: No. 48 Tang Nhon Phu Street, Quarter 18, Tang Nhon Phu B Ward, Thu Duc City, Ho Chi Minh City CONSOLIDATED FINANCIAL STATEMENTS

For the fiscal year ended 31 December 2024

Notes to the Consolidated Financial Statements (cont.)

Benefits of non-controlling shareholders reflect profit or loss and net assets of subsidiaries, which are not held by the Group and presented in a separate item of the Consolidated Income Statement and the Consolidated Balance Sheet (classified under owner's equity). Benefits of non-controlling shareholders include the values of their non-controlling benefit at the initial date of business combination and those arise within the ranges of changes in owner's equity from the date of business combination. The losses arising in the subsidiaries are attributed equally to the ownership rate of non-controlling shareholders, even if such losses are higher than the interest owned by these shareholders in net assets of the subsidiaries.

3. Foreign currency transactions

Transactions in foreign currencies are converted at the actual exchange rates ruling as of the transaction dates. The ending balances of monetary items in foreign currencies are converted at the actual exchange rates ruling as of the balance sheet date.

Foreign exchange differences arisen from foreign currency transactions during the year shall be included into financial income or financial expenses. Foreign exchange differences due to the revaluation of ending balances of the monetary items in foreign currencies after offsetting their positive differences against negative differences shall be included into financial income or financial expenses.

The exchange rate used to convert foreign currency transactions is the actual exchange rate ruling as at the time of these transactions. The actual exchange rates applied to foreign currency transactions are as follows:

- For the foreign currency trading contract (including spot contract, forward contract, future contract, option contract, currency swap): the exchange rate stipulated in the contracts of trading foreign currency between the Group and the Bank.
- For capital contribution made or received: the buying rate ruling as at the date of capital contribution of the bank where the Group opens its account to receive contributed capital.
- For receivables: the buying rate ruling as at the time of transactions of the commercial bank where the Group designates the customers to make payments.
- For payables: the selling rate ruling as at the time of transactions of the commercial bank where the Group supposes to make payment.
- For acquisition of assets or immediate payments in foreign currency (not included into payable accounts): the buying rate of the commercial bank where the Group makes payments.

The exchange rates used to re-evaluate the ending balances of monetary items in foreign currencies are determined according to the following principles:

- For foreign currency deposits: the buying rate of the bank where the Group opens its foreign currency account.
- For monetary items in foreign currencies classified as other assets: the buying rate of each bank.

For monetary items in foreign currencies classified as liabilities: the selling rate of each bank.

4. Cash and cash equivalents

Cash includes cash on hand and demand deposits. Cash equivalents are short-term investments of which the due dates do not exceed 3 months from the dates of the investments that are readily convertible into known amounts of cash and that are subject to an insignificant risk of change in value as of the balance sheet date.

PH

NĈ

HH

Address: No. 48 Tang Nhon Phu Street, Quarter 18, Tang Nhon Phu B Ward, Thu Duc City, Ho Chi Minh City CONSOLIDATED FINANCIAL STATEMENTS

For the fiscal year ended 31 December 2024

Notes to the Consolidated Financial Statements (cont.)

5. Financial investments

Held-to-maturity investments

Investments are classified as held-to-maturity investments that the Corporation intends and is able to hold to maturity. The Company's held-to-maturity investments include term deposits for the purpose of receiving periodical interest.

Held-to-maturity investments are initially recognized at cost including the acquisition cost and other transaction costs. After initial recognition, these investments are recorded at recoverable value. Interest from these held-to-maturity investments after acquisition date is recognized in Income Statement on the basis of the interest income to be received. Interest incurred prior to the Group's acquisition of held-to-maturity investments is deducted into the costs at the acquisition time.

When there is reliable evidence proving that a part or the whole investment cannot be recovered and the loss is reliably measured, the loss is recognized as financial expenses during the year and directly deducted into the investment costs.

Investments in joint ventures and associates

Joint ventures

A joint venture is an entity which is established by a contractual arrangement whereby the Group and the involved parties undertake an economic activity that is subject to joint control. Joint control is the contractually agreed sharing of control over an economic activity, and exists only when the strategic financial and operating decisions relating to the activity require the unanimous consent of the venturers.

The Group recognizes its benefits in jointly-controlled entities in accordance with the equity method. Accordingly, contributed capital in joint ventures is initially recognized at cost and then adjusted for the changes in the Group's ownership rate of net assets of jointly-controlled entities. The Consolidated Income Statement reflects the Group's ownership in the financial performance of jointly-controlled entities. The Group stops using the equity method from the date it ceases to have the jointly-controlled right or significant influences on jointly-controlled entities.

The Financial Statements of the jointly-controlled entity are prepared for the accounting period that is the same with the Consolidated Financial Statements of the Group. In the case that the accounting policy of a jointly-controlled entity is different from the accounting policy applied consistently in the Group, the Financial Statements of that jointly-controlled entity will be properly adjusted before being consolidated in the Consolidated Financial Statements.

Unrealized profits/(losses) arising from transactions with jointly-controlled entities are eliminated in proportion to the amount under the Group's ownership in the preparation of the Consolidated Financial Statements.

Associates

An associate is an entity which the Group has significant influence but not the control to govern the financial and operating policies. Significant influence is the right to participate in making the associate's financial and operating policies but not control those policies.

Investments in associates are recorded as in the owner's equity method. Accordingly, the investment in associate is initially recorded at costs on the Consolidated Financial Statements and then adjusted for the post acquisition change in the Group's share of net assets of the associate. If the Group's share of loss of an associate exceeds or equals the carrying amount of an investment, the investment is then reported at nil (0) value on the Consolidated Financial Statements, except when the Group has obligations to pay on behalf of the associate to satisfy obligations of the associate.





Address: No. 48 Tang Nhon Phu Street, Quarter 18, Tang Nhon Phu B Ward, Thu Duc City, Ho Chi Minh City CONSOLIDATED FINANCIAL STATEMENTS

For the fiscal year ended 31 December 2024

Notes to the Consolidated Financial Statements (cont.)

The Financial Statements of the associate are prepared for the accounting period that is the same with that of the Group. In the case that the accounting policy of an associate is different from the accounting policy applied consistently in the Group, the Financial Statements of that associate will be suitably adjusted before being used for the preparation of the Consolidated Financial Statements.

Unrealized profits/(losses) arising from transactions with associates are eliminated in proportion to the amount under the Group's ownership in the preparation of the Consolidated Financial Statements.

Investments in equity instruments of other entities

Investments in equity instruments of other entities include such investments in equity instruments that do not enable the Group to have the control, joint control or significant influence on these entities.

Investments in equity instruments of other entities are initially recognized at costs, including cost of acquisition plus other directly attributable transaction costs. Dividends and profit incurred prior to the acquisition of investments are deducted into investment costs. Dividends and profit incurred after the acquisition of investments are recorded into the Group's financial income. Particularly, the dividends paid in form of shares are not recorded as an increase in costs, but the increases in quantity of shares is followed up.

Provisions for impairment of investments in equity instruments of other entities are made as follows:

- For investments in listed shares or fair value of investments which is reliably measured, provisions
 are made on the basis of the market value of shares.
- For investments of which the fair value cannot be measured at the time of reporting, provision is
 made based on the losses suffered by investees, with the amount defined by the difference
 between owners' actual contributed capital and the total owners' equity as of the balance sheet
 date multiplied (x) by the Group's rate of charter capital owning in these investees.

Increases/(decreases) in the provisions for impairment of investments in equity instruments of other entities as of the balance sheet date are recorded into financial expenses.

6. Receivables

Receivables are recognized at the carrying amounts less allowances for doubtful debts.

The classification of receivables as trade receivables or other receivables is made according the following principles:

- Trade receivables reflect receivables concerning the commercial nature arising from purchase and sale transactions between the Group and customers who are independent to the Group.
- Other receivables reflect receivables not concerning the commercial nature and irrelevant to purchase and sale transactions.

Allowance is made for each doubtful debt on the basis of the ages of debts after offsetting against liabilities (if any) or estimated loss as follows:

- As for overdue debts:
 - 30% of the value of debts overdue between 6 months and less than 1 year.
 - 50% of the value of debts overdue between 1 year and less than 2 years.
 - 70% of the value of debts overdue between 2 years and less than 3 years.
 - 100% of the value of debts overdue more than 3 years.
- As for doubtful debts: Allowance is made on the basis of the estimated loss.

Allowance for other receivables is made for each doubtful debt on the basis of estimated loss.

Increases/(decreases) in the allowance for doubtful debts as of the balance sheet date are recorded into general and administration expenses.





Address: No. 48 Tang Nhon Phu Street, Quarter 18, Tang Nhon Phu B Ward, Thu Duc City, Ho Chi Minh City CONSOLIDATED FINANCIAL STATEMENTS

For the fiscal year ended 31 December 2024

Notes to the Consolidated Financial Statements (cont.)

7. Inventories

Inventories are recognized at the lower of cost or net realizable value.

Cost of inventories is determined as follows:

- For materials and merchandise: Costs comprise costs of purchases and other directly relevant costs incurred in bringing the inventories to their present location and conditions.
- For work-in-process:
 - Construction of real estate project: Costs include construction costs, loan interest, land use right and other directly relevant expenses.
 - Production of products: Costs include costs of main materials, labors and other directly relevant expenses.
- For finished goods: Costs comprise costs of materials, direct labor and directly relevant general manufacturing expenses allocated on the basis of normal operations.

Stock-out costs are determined in accordance with the weighted average method and recorded in line with the perpetual method.

Net realizable value is the estimated selling price of inventories in the ordinary course of business deducts the estimated costs of completion and the estimated costs necessary to make the sale.

Allowance for devaluation of inventories is recognized for each category of inventory when their costs are higher than their net realizable values. Increases/(decreases) in the obligatory allowance for devaluation of inventories as of the balance sheet date are recorded into costs of sales.

8. Prepaid expenses

Prepaid expenses comprise actual expenses incurred but relevant to financial performance in several accounting periods. Prepaid expenses of the Group mainly include land use right, tools and repair expenses. These prepaid expenses are allocated over the prepayment period or period in which corresponding benefits are realized.

Land use right

Expenses on transfer of land use right include the actual expenses paid for the transferred land being used by the Corporation. Expenses on transfer of temporary land use right are allocated over the term specified in Land Use Right Certificate.

Tools

Expenses on tools being put into use are allocated into costs in accordance with the straight-line method for the maximum period of 3 years.

Repair expenses

Repair expenses include the actual expenses used to repair offices for lease, machinery and equipment. These expenses are allocated into the financial performance for the maximum period of 3 years.

9. Operating leased assets

A lease is classified as an operating lease if it transfers substantially all the risks and rewards incident to ownership belonging to the lessor. The lease expenses are allocated in the Group's operation costs in accordance with the straight-line method over the lease term and do not depend on the method of lease payment.

10. Tangible fixed assets

Tangible fixed assets are determined by their historical costs less accumulated depreciation. Historical costs of tangible fixed assets include all the expenses paid by the Group to bring the asset to its working condition for its intended use. Other expenses arising subsequent to initial recognition are included into historical costs of fixed assets only if it can be clearly demonstrated that the expenditure has resulted in future economic benefits expected to be obtained from the use of these assets. Those which do not meet the above conditions will be recorded into operation expenses during the year.

Address: No. 48 Tang Nhon Phu Street, Quarter 18, Tang Nhon Phu B Ward, Thu Duc City, Ho Chi Minh City CONSOLIDATED FINANCIAL STATEMENTS

For the fiscal year ended 31 December 2024

Notes to the Consolidated Financial Statements (cont.)

When a tangible fixed asset is sold or disposed, its historical cost and accumulated depreciation are written off, then any gain or loss arising from such disposal is included in the income or the expenses during the year.

Tangible fixed assets are depreciated in accordance with the straight-line method over their estimated useful lives. The depreciation period applied is as follows:

| Fixed assets | AT MIKATAKO MASA | Years |
|--------------------------|------------------|---------|
| Buildings and structures | | 05 - 50 |
| Machinery and equipment | | 05 - 20 |
| Vehicles | | 06 - 10 |
| Office equipment | | 03 - 08 |

11. Financial leased assets

A lease is classified as a finance lease if it transfers substantially all the risks and rewards incident to ownership belonging to the lessee. Financial leased assets are determined by their historical costs less accumulated depreciation. Historical cost is the lower cost of the fair value of the leased asset at commencement of the lease term and the present value of the minimum lease payments. Discount rate used to calculate the present value of the minimum lease payments is the interest rate implicit in the lease or else mentioned in the lease. If the interest rate implicit in the lease cannot be determined, the incremental borrowing rate at commencement of the lease term will be applied.

Financial leased assets are depreciated in accordance with the straight-line method over their estimated useful lives. If there is no reasonable certainty that the Group will obtain ownership at the end of the lease, the fixed asset shall be depreciated over the shorter of the lease term and the estimated useful life of the asset. The depreciation period of the financial leased assets is as follows:

| Fixed assets | Years |
|-------------------------|---------|
| Machinery and equipment | 06 - 15 |
| Vehicles | 08 |

12. Intangible fixed assets

Intangible fixed assets are determined by their initial costs less accumulated amortization.

Initial costs of intangible fixed assets include all the costs paid by the Group to bring the asset to its working condition for its intended use. Other costs relevant to intangible fixed assets arising subsequent to initial recognition are included into operation costs during the year only if these costs are associated with a specific intangible fixed asset and result in future economic benefits expected to be obtained from the use of these assets.

When an intangible fixed asset is sold or disposed, its initial costs and accumulated amortization are written off, then any gain or loss arising from such disposal is included in the income or the expenses during the year.

The Group's intangible fixed asset only includes computer software.

Expenses attributable to computer software, which is not a part associated with the relevant hardware, will be capitalized. Costs of computer software include all the expenses paid by the Group until the date the software is put into use. Computer software is amortized in accordance with the straight-line method in 02-05 years.

13. Construction-in-progress

Construction-in-progress reflects the expenses (including relevant loan interest expenses following the accounting policies of the Group) directly attributable to assets under construction, machinery and equipment under installation for purposes of production, leasing and management as well as the repair of fixed assets in progress. These assets are recorded at historical costs and not depreciated.

TRÁ

Address: No. 48 Tang Nhon Phu Street, Quarter 18, Tang Nhon Phu B Ward, Thu Duc City, Ho Chi Minh City CONSOLIDATED FINANCIAL STATEMENTS

For the fiscal year ended 31 December 2024

Notes to the Consolidated Financial Statements (cont.)

14. Business combination and goodwill

The business combination is accounted by applying acquisition method. The costs of business merging include the fair values as at the acquisition date of the exchanged assets, the incurred or assumed liabilities as well as the equity instruments issued by the Group in exchange for control of the acquiree, plus any cost directly attributable to the business combination. The acquired assets, the identifiable and contingent liabilities assumed from the business merging are recognized at their fair values as at the acquisition date.

If the business combination covers some accounting periods, the cost of business merging equals the total investment made at the date of obtaining the control of subsidiaries plus the amount of previous investments which are re-evaluated at fair value as at the date of obtaining the control of subsidiaries. The difference between the re-evaluated amount and the cost of investment shall be recorded in the financial performance provided that the Group does not have any significant influence on subsidiaries prior the date of obtaining the control and the investment in subsidiaries is presented in line with the cost method. In case where the Group has significant influence on the subsidiaries prior the date of obtaining the control the investment in subsidiaries is presented in line with the equity method, the difference between the re-evaluated amount and the cost of investment determined in line with the equity method shall be recorded in the financial performance; and the difference between the investment determined in line with the equity method and the cost of investment shall be directly recorded in "Retained earnings" of the Consolidated Balance Sheet.

The excess of the cost of business combination over the ownership share of the Group in the net fair value of the assets, the identifiable and contingent liabilities of acquiree which are recognized at the date obtaining the control of subsidiaries is recognized as goodwill. If the ownership share of the Group in the net fair value of the assets, the identifiable and contingent liabilities of acquiree which are recognized at the date of obtaining the control of subsidiaries exceeds the cost of business combination, the difference will be included in the financial performance.

Goodwill is allocated in accordance with the straight-line method in 10 years. When there is evidence that loss of goodwill is larger than the allocation amount, the allocation amount during the year is the arisen loss.

The benefit of non-controlling shareholders as at the date of business combination is initially measured on the basis of the ownership share of non-controlling shareholders in the fair values of the assets, the liabilities and the inherent liabilities recognized.

15. Contractual arrangement

Jointly controlled operations

In respect of its interest in jointly controlled operations, the Group shall recognize in its Consolidated Financial Statements:

- the assets that the Group controls.
- the liabilities that the Group incurs.
- the Group earns from the sale of goods or services by the joint venture.
- the expenses that the Group incurs.

16. Payables and accrued expenses

Payables and accrued expenses are recorded for the amounts payable in the future associated with the goods and services received. Accrued expenses are recognized on the basis of reasonable estimates for the amount payable.

The classification of payables as trade payables, accrued expenses or other payables is made according the following principles:

3014

.044

CÔN

TOÁN

Address: No. 48 Tang Nhon Phu Street, Quarter 18, Tang Nhon Phu B Ward, Thu Duc City, Ho Chi Minh City CONSOLIDATED FINANCIAL STATEMENTS

For the fiscal year ended 31 December 2024

Notes to the Consolidated Financial Statements (cont.)

- Trade payables reflect payables of commercial nature arising from the purchase of goods, services, or assets, of which the seller is an independent entity with the Group.
- Accrued expenses reflect expenses for goods, services received from suppliers or supplied to
 customers but have not been paid, invoiced or lack of accounting records and supporting
 documents; pay on leave payable to employees; and accrual of operation expenses.
- Other payables reflect payables of non-commercial nature and irrelevant to purchase, sales of goods or provisions of services.

The payables and accrued expenses are classified as short-term and long-term items in the Consolidated Balance Sheet on the basis of their remaining term as of the balance sheet date.

17. Provisions for payables

Provisions are recorded when the Group has present obligations (legal or constructive) as a result of a past event; it is probable that an outflow of resources embodying economic benefits will be required to settle the obligation; and a reliable estimate can be made of the amount of the obligation.

If time causes material effects, the provisions will be determined by deducting the amount to be spent in future to settle the liability at the pre-tax discount rate that reflects the assessments of the time value of money and the specific risks from this liability in the current market. The increase in provisions due to the effect of time will be recognized as a financial expense.

18. Owner's equity

Owner's capital

The contributed capital is recorded according to the actual amount invested by the Corporation's shareholders.

Share premiums

Share premiums are recorded in accordance with the difference between the issuance price and face value upon the IPO, additional issue or the difference between the re-issuance price, carrying value of treasury stocks and the equity component of convertible bonds upon maturity. Expenses directly related to the additional issue of stocks and the re-issuance of treasury stocks are recorded as a decrease in share premiums.

19. Profit distribution

Profit after tax is distributed to the shareholders after appropriation for funds under the Charter of the Corporation as well as legal regulations and approved by the General Meeting of Shareholders.

Profit distribution to shareholders is done under consideration to non-monetary items belonging to retained earnings which probably affects cash flows and dividend payment ability, including gains arisen from the revaluation of assets contributed as capital, interest due to the revaluation of monetary items, financial instruments and other non-monetary items.

Dividends are recorded as payables upon the approval of the General Meeting of Shareholders.

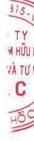
20. Recognition of revenue and income

Revenue from sales of merchandise and finished goods

Revenue from sales of merchandise and finished goods are recognized when the following conditions are satisfied:

- The Group transfers most of risks and benefits incident to the ownership of merchandise or products to customers.
- The Group retains neither continuing managerial involvement to the degree usually associated with ownership nor effective control over the merchandise, products sold.





Address: No. 48 Tang Nhon Phu Street, Quarter 18, Tang Nhon Phu B Ward, Thu Duc City, Ho Chi Minh City CONSOLIDATED FINANCIAL STATEMENTS

For the fiscal year ended 31 December 2024

Notes to the Consolidated Financial Statements (cont.)

- The amount of revenue can be measured reliably. Where the contracts stipulate that buyers have
 the right to return products, merchandise purchased under specific conditions, the revenue is
 recorded only when those specific conditions are no longer exist and buyers retains no right to
 return merchandise, products (except for the case that such returns are in exchange for other goods
 or services).
- The Group received or shall probably receive the economic benefits associated with sale transactions.
- The cost incurred or to be incurred in respect of the sale transaction can be measured reliably.

Revenue from provisions of services

Revenue from provisions of services shall be recognized when all of the following conditions are satisfied:

- The amount of revenue can be measured reliably. When the contract stipulates that the buyer is
 entitled to return the services provided under specific conditions, the revenue is recognized only
 when these specific conditions are no longer existed and the buyer is not entitled to return the
 services provided.
- The Group received or shall probably receive the economic benefits associated with the provision of services.
- The stage of completion of the transaction at the end of reporting period can be measured reliably.
- The costs incurred for the transaction and the costs to complete the transaction can be measured reliably.

In the case that the services are provided in several accounting periods, the determination of revenue is done on the basis of the volume of work done as of the balance sheet date.

Revenue from sales of real estate

Revenue from sales of real estate that invested by the Group shall be recognized when all of the following conditions have been satisfied:

- the real estate is fully completed and handed over to the buyers, and the Group has transferred to the buyer the significant risks and rewards of ownership of the real estate.
- The Group retains neither continuing managerial involvement to the degree usually associated with ownership nor effective control over the real estate sold.
- The amount of revenue can be measured reliably.
- The Group received or shall probably receive the economic benefits associated with the transaction.
- The costs incurred or to be incurred in respect of the transaction can be measured reliably.

In case the customer has the right to complete the interior of the real estate and the Group completes the interior of the real estate according to the designs, models, and customer requirements under the separate contract, the revenue is recognized upon the completion and handover of the main construction works to customers.

Revenue from operating lease

Revenue from operating lease is recognized in accordance with the straight-line method during the lease term. Rentals received in advance for several periods are allocated to revenues in consistence with the lease term.

Interest

Interest is recorded based on the term and the actual interest rate applied in each particular period.

Dividends and profit shared

Dividends and profit shared are recognized when the Group has the right to receive dividends or profit from the capital contribution. Particularly, the dividends paid in form of shares are not recorded as an increase in value, but the increasing quantity of shares is followed up.





Address: No. 48 Tang Nhon Phu Street, Quarter 18, Tang Nhon Phu B Ward, Thu Duc City, Ho Chi Minh City CONSOLIDATED FINANCIAL STATEMENTS

For the fiscal year ended 31 December 2024

Notes to the Consolidated Financial Statements (cont.)

21. Revenue deductions

Revenue deductions include trade discounts, sales allowances, sales returns incurred in the same year of providing products, merchandise, services, in which revenues are derecognized.

In case of products, merchandise, services provided in the previous years but trade discounts, sales allowances, sales returns incurred in the current year, revenues are derecognized as follows:

- If trade discounts, sales allowances, sales returns incur prior to the release of the Consolidated Financial Statements, revenues are derecognized on the Consolidated Financial Statements of the current year.
- If trade discounts, sales allowances, sales returns incur after the release of the Consolidated Financial Statements, revenues are derecognized on the Consolidated Financial Statements of the following year.

22. Borrowing costs

Borrowing costs include loan interest and other costs incurred directly relevant to borrowings.

Borrowing costs are recorded as an expense when it is incurred. In case the borrowing costs are directly attributable to the construction or the production of an asset in progress, which takes a substantial period of time (over 12 months) to get ready for intended use or sales of the asset, these costs will be included in the cost of that asset. To the extent that the borrowings are especially for the purpose of construction of fixed assets and investment properties, the borrowing cost is eligible for capitalization even if construction period is under 12 months. Incomes arisen from provisional investments as loans are recognized as a decrease in the costs of relevant assets.

23. Expenses

Expenses are those that result in outflows of the Group's economic benefits and are recorded at the time of transactions or when incurrence of the transaction is reliable regardless of whether payment for expenses is made or not.

Expenses and their corresponding revenues are simultaneously recognized in accordance with matching principle. In the event that matching principle conflicts with prudence principle, expenses are recognized based on the nature and regulations of accounting standards in order to guarantee that transactions can be fairly and truly reflected.

24. Corporate income tax

Corporate income tax includes current income tax and deferred income tax.

Current income tax

Current income tax is the tax amount computed based on the taxable income. Taxable income is different from accounting profit due to the adjustments of temporary differences between tax and accounting figures, non-deductible expenses as well as those of non-taxable income and losses brought forward.

Deferred income tax

Deferred income tax is the amount of corporate income tax payable or refundable due to temporary differences between book values of assets and liabilities serving the preparation of the Financial Statements and the values for tax purposes. Deferred income tax liabilities are recognized for all the temporary taxable differences. Deferred income tax assets are recorded only when there is an assurance on the availability of taxable income in the future against which the temporarily deductible differences can be used.

Carrying values of deferred corporate income tax assets are considered as of the balance sheet date and will be reduced to the rate that ensures enough taxable income against which the benefits from part of or all of the deferred income tax can be used. Deferred corporate income tax assets, which have not been recorded before, are considered as of the balance sheet date and are recorded when there is certainly enough taxable income to use these unrecognized deferred corporate income tax assets.

Address: No. 48 Tang Nhon Phu Street, Quarter 18, Tang Nhon Phu B Ward, Thu Duc City, Ho Chi Minh City CONSOLIDATED FINANCIAL STATEMENTS

For the fiscal year ended 31 December 2024

Notes to the Consolidated Financial Statements (cont.)

Deferred income tax assets and deferred income tax liabilities are determined at the estimated rate to be applied in the year when the assets are recovered or the liabilities are settled based on the effective tax rates as of the balance sheet date. Deferred income tax is recognized in the Income Statement. In the case that deferred income tax is related to the items of the owner's equity, corporate income tax will be included in the owner's equity.

The Group shall offset deferred tax assets and deferred tax liabilities if:

- The Group has the legal right to offset current income tax assets against current income tax liabilities; and
- Deferred income tax assets and deferred income tax liabilities are relevant to corporate income tax which is under the management of one tax authority either:
 - Of the same subject to corporate income tax; or
 - The Group has intention to pay current income tax liabilities and current income tax assets on a net basis or recover tax assets and settle tax liability simultaneously in each future period to the extent that the majority of deferred income tax liabilities or deferred income tax assets are paid or recovered.

25. Related parties

A party is considered a related party of the Group in case that party is able to control the Group or to cause material effects on the financial decisions as well as the operations of the Group. A party is also considered a related party of the Group in case that party is under the same control or is subject to the same material effects.

Considering the relationship of related parties, the nature of relationship is focused more than its legal form.

26. Segment reporting

A business segment is a distinguishable component of the Group that is engaged in manufacturing or providing products or services and that is subject to risks and returns that are different from those of other business segments.

A geographical segment is a distinguishable component of the Group that is engaged in manufacturing or providing products or services within a particular economic environment and that is subject to risks and returns that are different from those of components operating in other economic environments.

The Group's segment information is prepared and presented in conformity with the accounting policies applicable to the preparation and presentation of the Consolidated Financial Statements of the Group.

V. ADDITIONAL INFORMATION ON THE ITEMS OF THE CONSOLIDATED BALANCE SHEET

1. Cash and cash equivalents

| | Ending balance | Beginning balance |
|--|-----------------------------------|-------------------|
| Cash on hand | 2.640.733.697 | 1.598.777.712 |
| Bank deposits | 70.039.046.204 | 66.198.258.147 |
| Cash equivalents - Deposits of which the principal | The second decided and account to | |
| maturity is from 3 months or less | 50.600.000.000 | 6.276.023.554 |
| Total | 123.279.779.901 | 74.073.059.413 |
| | | |

2. Financial investments

The financial investments of the Group include held-to-maturity investments and investments in other entities. The Group's financial investments are as follows:

TRÁC KIỂM

Address: No. 48 Tang Nhon Phu Street, Quarter 18, Tang Nhon Phu B Ward, Thu Duc City, Ho Chi Minh City CONSOLIDATED FINANCIAL STATEMENTS

For the fiscal year ended 31 December 2024

Notes to the Consolidated Financial Statements (cont.)

2a. Held-to-maturity investments

This item reflects bank deposits, of which the principal maturity is from 6 months to 1 year. The Contracts of Term Deposits at VietinBank and ACB with the total amount of VND 55.500.000.000 have been used to secure the L/C payment obligations and guarantees at the same banks (see Note No. V.22).

2b. Investments in joint ventures and associates

| | Ending balance | | | Beginning balance | | |
|---------------------------|------------------------------------|---|-----------------|-------------------------|------------------|-------------------|
| | Profit arisen after the investment | | 2 | Profit arisen after the | | |
| | Original amount | date | Total | Original amount | investment date | Total |
| Coats Phong Phu | | | | | | |
| Limited Liability | | | | | | |
| Company | 85.253.638.578 | 311.747.220.574 | 397.000,859.152 | 85.253.638.578 | 332.359.745.569 | 417.613.384.147 |
| HUD Saigon Housing | 15 | | | | | |
| and Urban | | | | | | |
| Development | | | | | | |
| Investment Joint Stock | | | | 14 | la veca escri | 0.000 100 0.00 |
| Company | 10.000.000.000 | 19.739.243 | 10.019.739.243 | 10.000.000.000 | 6.480.834 | 10.006.480.834 |
| Dalat Garment Joint- | | | | | | STORESSEED CHARLE |
| Stock Company | 6.769.616.000 | (1.636.287.331) | 5.133.328.669 | 6.769.616.000 | (1.932.024.300) | 4.837.591.700 |
| Phong Phu - Daewon - | | | | | | |
| Thu Duc Housing | | | | | | |
| Development | N PROGRESSION SEC | 100000000000000000000000000000000000000 | | | | |
| Corporation | 144.586.200.608 | (5.228.765.629) | 139.357.434.979 | 144.586.200.608 | (14.610.737.957) | 129.975.462.651 |
| Phong Phu Trading & | | | 8 | | | |
| Investment Promotion | | | | | // 000 E1 / 00E | |
| Corporation | 6.800.516,237 | (6.800.516.237) | id . | 6.800.516.237 | (6.800.516.237) | • |
| Dong Nam Textile | | 2722272227 | | | 10 004 004 104 | 22 521 222 522 |
| Joint Stock Company | 46.888.561.208 | 13.394.805.154 | 60.283.366.362 | 25.297.321.208 | 12.296.906.424 | 37.594.227.632 |
| Nha Trang Textile & | | | | | | |
| Garment Joint Stock | | (22 (22 24 22 22 22 22 22 22 22 22 22 22 22 2 | | | (20 500 100 110) | 21 256 505 252 |
| Company | 70.968.627.165 | (32.607.349.009) | 38.361.278.156 | | (39.592.122.113) | 31.376.505.052 |
| Total | 371.267.159.796 | 278.888.846.765 | 650.156.006.561 | 349.675.919.796 | 281.727.732.220 | 631.403.652.016 |

| Value of the | Groun' | s ownership in | n ioint | ventures and | accordates is | ac follower |
|--------------|--------|----------------|---------|--------------|---------------|-------------|
| value of the | Ciroun | s ownership ii | n ioini | ventures and | associates is | as ionows. |

| | Beginning balance of ownership value | Capital increase during the year | Profit/(loss) during the year | Dividends and profit shared during the year | Other decreases | Ending balance of ownership value |
|--|--|---------------------------------------|----------------------------------|---|--------------------|---|
| Coats Phong Phu Limited Liability Company HUD Saigon Housing and Urban | 417.613.384.147 | | 334.333.003.950 | (354.945.528.945) | - | 397.000.859.152 |
| Development Investment Joint Stock | | | | * | | |
| Company Dalat Garment Joint- | 10.006.480.834 | 1 0 -8 | 13.258.409 | L 2 | - 3 | 10.019.739.243 |
| Stock Company Phong Phu - Daewon - Thu Duc Housing Development | 4.837.591.700 | 20 | 295.736.969 | • | , II | 5.133.328.669 |
| Corporation Phong Phu Trading & Investment Promotion | 129.975.462.651 | 3 = 2 | 9.381.972.328 | | | 139.357.434.979 |
| Corporation Dong Nam Textile | | i i i i i i i i i i i i i i i i i i i | | W.E. | .= | |
| Joint Stock Company Nha Trang Textile & Garment Joint Stock | 37.594.227.632 | 21.591.240.000 | 1.097.898.730 | | * 0 | 60.283.366.362 |
| Company | 31.376.505.052 | | 6.885.070.909 | . | 99.702.195 | 38.361.278.156 |
| Total | 631.403.652.016 | 21.591.240.000 | 352.006.941.295 | (354.945.528.945) | 99.702.195 | 650.156.006.561 |

50144

G CÔ

)NG

BPAA, MAIHN WAIHN V HAC

- TP.

Address: No. 48 Tang Nhon Phu Street, Quarter 18, Tang Nhon Phu B Ward, Thu Duc City, Ho Chi Minh City CONSOLIDATED FINANCIAL STATEMENTS

For the fiscal year ended 31 December 2024

Notes to the Consolidated Financial Statements (cont.)

Transactions with joint ventures and associates

Significant transactions between the Group and joint ventures and associates are as follows:

| | Current year | Previous year |
|---|------------------------|-----------------|
| Coats Phong Phu Limited Liability Company | | |
| Profit shared | 354.945.528.945 | 410.844.829.248 |
| Sales of finished goods and merchandise | 719.788.233.270 | 501.934.324.971 |
| Service provisions | 16.047.715.530 | 15.177.221.087 |
| Purchase of materials | 372.234.312.970 | 233.602.324.814 |
| Dong Nam Textile Joint Stock Company | | 99 |
| Capital contribution | 260.000.000 | 5 .5 |
| Sales of finished goods | 22.812.996 | - |
| Receipt of capital contribution | 260.000.000 | :# |
| Sales of finished goods | 22.812.996 | · |
| Capital contribution | 21.591.276.542 | - |
| Nha Trang Textile & Garment Joint Stock | | |
| Company | | 4 |
| Sales of finished goods and merchandise | : = 0 | 3.592.970.303 |
| Service provisions | | 6.553.775.136 |
| Receivable for interest on asset rental | 5.55 E | 4.527.399.646 |
| Purchase of merchandise, materials | 1.519.280.484 | 9.534.114.491 |
| Service charges | 23.962.409.646 | 15.852.609.622 |
| Factory transfer support | · · | 2.564.726.758 |
| Purchase of tools, fixed assets | 3.361.155.981 | - |
| Dalat Garment Joint-Stock Company | | |
| Dividends shared | II S- a r a | 634.652.566 |

2c. Investments in other entities

| Threstments in other entitles | | | | | |
|---|-----------------|------------------|-------------------|------------------|--|
| | Ending b | alance | Beginning balance | | |
| | Original | | Original | | |
| | amount | Provision | amount | Provision | |
| Binh An Garment Textile Material | | TC | HI | | |
| Accessories Joint Stock Company | 13.027.052.451 | (1.423.365.164) | 13.027.052.451 | (246.155.288) | |
| Lien Phuong Textile & Garment | | | | | |
| Corporation | 32.288.540.334 | (9.402.117.994) | 32.288.540.334 | # # | |
| Gia Dinh Development Corporation | 12.533.634.095 | | 12.533.634.095 | | |
| Gia Dinh - Phong Phu Textile and Garment | | | | | |
| Corporation | 5.852.355.319 | (5.852.355.319) | 5.852.355.319 | (5.852.355.319) | |
| Vietnam Wool Joint Stock Company | 1.337.103.882 | (877.928.858) | 1.337.103.882 | (949.900.491) | |
| Vietnam Textile Garment Materials Trading | | | | | |
| and Manufacturing Company Limited | 11.282.879.453 | (10.683.281.723) | 11.282.879.453 | (10.508.383.656) | |
| Saigon - Rach Gia Corporation | 2.984.184.383 | (2.984.184.382) | 2.984.184.383 | (2.804.972.612) | |
| Hung Phu Joint Stock Company | 1.813.677.769 | (1.813.677.769) | 1.813.677.769 | (1.813.677.768) | |
| Vinatex Nam Dinh City Development Joint | | 20 | | | |
| Stock Company | 7.500.000.000 | | 7.500.000.000 | - | |
| Phuoc Loc Joint Stock Company | 3.216.754.481 | | 3.216.754.481 | - * | |
| Phong Phu International Joint Stock | | | | | |
| Company | 14.093.555.470 | | 14.093.555.470 | | |
| Total | 105.929.737.637 | (33.036.911.209) | 105.929.737.637 | (22.175.445.134) | |
| | | | | | |

Fair values

The Group has not measured the fair values of investments because there has been no specific guidance on measurement of fair values.

Address: No. 48 Tang Nhon Phu Street, Quarter 18, Tang Nhon Phu B Ward, Thu Duc City, Ho Chi Minh City CONSOLIDATED FINANCIAL STATEMENTS

For the fiscal year ended 31 December 2024

Notes to the Consolidated Financial Statements (cont.)

Provision for investments in other entities

Changes in provision for investments in other entities are as follows:

| | Current year | Previous year |
|-------------------------|----------------|----------------|
| Beginning balance | 22.175.445.134 | 17.355.315.590 |
| Extraction of provision | 10.861.466.075 | 4.820.129.544 |
| Ending balance | 33.036.911.209 | 22.175.445.134 |

3. Short-term trade receivables

| S S | Ending balance | Beginning balance |
|---|-----------------|-------------------|
| Receivables from related parties | 277.018.342.238 | 210.485.660.916 |
| Coats Phong Phu Limited Liability Company | 262.239.956.872 | 196.535.436.993 |
| Phong Phu Trading & Investment Promotion | | |
| Corporation | 12.930.807.340 | 12.930.807.340 |
| Phong Phu International Joint Stock Company | 1.490.805.374 | 1.003.372.075 |
| Hoa Tho Textile - Garment Joint Stock Corporation | 274.347.052 | loff. |
| Vietnam National Textile and Garment Group | 82.425.600 | 16.044.508 |
| Receivables from other customers | 160.708.944.976 | 164.074.847.463 |
| Total | 437.727.287.214 | 374.560.508.379 |
| | | |

The right to get receivables of VND 60.000.000.000 and claims on receivables of VDN 6.235.843.562 have been mortgaged to secure the Group's loans from VietinBank - Ho Chi Minh City Branch and ACB – Saigon Branch respectively (see Note No.V.22a).

4. Short-term prepayments to suppliers

| Ending balance | Beginning balance |
|-----------------------|---|
| 2.077.920 | 1 41 |
| 2.077.920 | |
| 21.620.985.787 | 8.220.335.833 |
| 127.464.624 | 1.332.815.915 |
| 0.8 | Termina Ex |
| 10.000.000.000 | 800 |
| | 1.090.921.650 |
| | 932.307.200 |
| | |
| 2.360.897.266 | 889.230.636 |
| 9.132.623.897 | 3.975.060.432 |
| 21.623.063.707 | 8.220.335.833 |
| | 2.077.920 2.077.920 21.620.985.787 127.464.624 10.000.000.000 |

5. Other receivables

5a. Other short-term receivables

| · . | Ending b | alance | Beginning | balance |
|---|-----------------|------------------|------------------|-------------------|
| | Value | Allowance | Value | Allowance |
| Phong Phuoc Investment Development | | | | |
| Joint Stock Company - Profit receivable | | | | |
| from business co-operation in Dong Mai project | 1- | - | 74.071.866.212 | 1 2 |
| Phong Phuoc Investment Development Joint Stock Company - Receivable for | | | 11 440 047 274 | |
| deferred payment Saigon Agriculture Incorporation - Receivable for business co-operation in | 3 .5 | | 11.448.047.374 | 8 |
| Lang Le – Bau Co project (*) | 43.532.895.759 | (16.291.758.178) | 43.532.895.759 (| (16.291.758.178) |
| Receivable for interest on asset rental | 354.507.539 | s = s | 400.801.124 | . - 77 |





Address: No. 48 Tang Nhon Phu Street, Quarter 18, Tang Nhon Phu B Ward, Thu Duc City, Ho Chi Minh City CONSOLIDATED FINANCIAL STATEMENTS

For the fiscal year ended 31 December 2024

Notes to the Consolidated Financial Statements (cont.)

| | Ending balance | | Beginning balance | |
|------------------------------|----------------|------------------|-------------------|------------------|
| | Value | Allowance | Value | Allowance |
| Dividends shared | 1.651.686.000 | - | - | - |
| Advance | 5.341.881.094 | - | 2.868.812.602 | <u>.</u> . |
| Other short-term receivables | 3.956.580.770 | (3.242.551.090) | 4.675.049.951 | (3.242.551.090) |
| Total | 54.837.551.162 | (19.534.309.268) | 136.997.473.022 | (19.534.309.268) |

On 09 April 2021, Ho Chi Minh City People's Committee Office issued the Notice No. 279/TB-VP on conclusion of Vo Van Hoan, Vice Chairman of the Municipal People's Committee agreeing the policy that Saigon Agriculture Incorporation would not continue the project implementation and it is assigned to enter into negotiation to terminate the business co-operation contract with the Corporation. On 26 May 2021, the Department of Natural Resources and Environment issued the Document No. 4046/STNMT-QLD to report to the Municipal People's Committee on taking back the project land and handing it over to the People's Committee of Binh Chanh District.

On 15 May 2023, the People's Committee of Ho Chi Minh City issued the Decision No. 1923/QĐ-UBND on recovery of land for Lang Le – Bau Co Industrial Cluster project. The Corporation and Saigon Agriculture Incorporation are working to reach an agreement on unfinished investment costs, shared capital and outstanding balances of the involved parties to report to the Municipal People's Committee for appraisal and direction toward handling.

5b. Other long-term receivables

| | Ending balance | | Beginning balance | |
|-----------------------------|----------------|---------------------------------------|-------------------|-----------|
| | Value | Allowance | Value | Allowance |
| Long-term deposits | | / <u>*</u> | 76.332.598 | |
| VAT on financial leases | 2.559.086.949 | (-) | | - |
| Other long-term receivables | 1.380.983.697 | · · · · · · · · · · · · · · · · · · · | 1.871.668.533 | - |
| Total | 3.940.070.646 | | 1.948.001.131 | |

6. Doubtful debts

| | Ending balance | | Beginning | g balance |
|-------------------------------------|-----------------|-------------------|-----------------|-------------------|
| | Original amount | Recoverable value | Original amount | Recoverable value |
| Saigon Agriculture Incorporation | 43.532.895.759 | 27.241.137.581 | 43.532.895.759 | 27.241.137.581 |
| Tai Tin Company Limited . | 3.242.551.090 |) , | 3.242.551.090 | - |
| Other organizations and individuals | 5.455.764.842 | 503.670.656 | 5.643.466.094 | 66.249.997 |
| Total | 52.231.211.691 | 27.744.808.237 | 52.418.912.943 | 27.307.387.578 |

Changes in allowances for doubtful debts are as follows:

| | Current year | Previous year |
|------------------------------------|----------------|-----------------|
| Beginning balance | 25.111.525.365 | 25.434.741.362 |
| Extraction/(reversal) of allowance | (625.121.911) | 4.658.590.671 |
| Treatment for balances (*) | | (4.981.806.668) |
| Ending balance | 24.486.403.454 | 25.111.525.365 |

(*) Writing off doubtful debts that cannot be recovered according to the Meeting Minutes dated 29 November 2023 of the Board of Management of Phong Phu Home Textile Joint Stock Company.



Address: No. 48 Tang Nhon Phu Street, Quarter 18, Tang Nhon Phu B Ward, Thu Duc City, Ho Chi Minh City CONSOLIDATED FINANCIAL STATEMENTS

For the fiscal year ended 31 December 2024

Notes to the Consolidated Financial Statements (cont.)

7. Inventories

| 31 | Ending b | alance | Beginning l | balance |
|--|-----------------|-----------------|-----------------|-----------------|
| | Original cost | Allowance | Original cost | Allowance |
| Goods in transit | <u> </u> | | 6.365.471.268 | - |
| Materials and supplies | 136.636.089.820 | (2.069.136.181) | 142.189.822.926 | (4.121.336.108) |
| Work-in-process | 142.647.829.387 | (1.685.911.923) | 147.408.669.776 | (2.648.094.987) |
| Construction-in- progress costs of the project (*) | 187.766.564.464 | | 187.766.564.464 | × × × |
| Finished goods | 128.704.264.411 | (3.200.140.003) | 103.289.248.610 | (2.504.911.401) |
| Merchandise | 8.502.593.674 | • | 15.464.971.717 | |
| Goods on consignment | 3.705.567.696 | ¥., | 2.545.088.456 | 12 |
| Total | 607.962.909.452 | (6.955.188.107) | 605.029.837.217 | (9.274.342.496) |

(*) This item reflects Construction-in-progress costs of Residence Area project in Phuoc Long B Ward, Thu Duc City, Ho Chi Minh City (see Notes No. VIII.7).

The rotating merchandise with the minimum mortgage values of VND 245.000.000.000.000 and VND 40.000.000.000 respectively have been mortgaged to secure the Corporation's loans from Vietcombank – Ninh Thuan Branch and VietinBank – Ho Chi Minh Branch (see Note No. V.22).

Changes in allowance for devaluation of inventories are as follows:

| | Current year | Previous year |
|-----------------------|-----------------|-----------------|
| Beginning balance | 9,274.342.496 | 16.907.153.112 |
| Reversal of allowance | (2.319.154.389) | (7.632.810.616) |
| Ending balance | 6.955.188.107 | 9.274.342.496 |

8. Prepaid expenses

8a. Short-term prepaid expenses

| | Ending balance | Beginning balance |
|-----------------------------------|----------------|-------------------|
| Tools | 592.917.089 | 98.529.935 |
| Insurance premiums | 351.935.046 | 279.390.124 |
| Other short-term prepaid expenses | 522.301.662 | 788.976.444 |
| Total | 1.467.153.797 | 1.166.896.503 |

8b. Long-term prepaid expenses

| Ending balance | Beginning balance |
|----------------|--|
| 4.325.290.590 | 781.824.424 |
| 7.315.584.492 | 3.865.643.888 |
| 3.918.367.320 | 5.387.755.080 |
| 1.774.070.269 | 2.293.222.137 |
| 17.333.312.671 | 12.328.445.529 |
| | 4.325.290.590 7.315.584.492 3.918.367.320 1.774.070.269 |

9. Tangible fixed assets

Increase/(decrease) in tangible fixed assets is presented in the attached Appendix 01.

Some tangible fixed assets, of which the carrying value is VND 377.056.811.368, have been mortgaged to secure the loans from banks and Vietnam National Textile and Garment Group (see Note No. V.22).

Address: No. 48 Tang Nhon Phu Street, Quarter 18, Tang Nhon Phu B Ward, Thu Duc City, Ho Chi Minh City CONSOLIDATED FINANCIAL STATEMENTS

For the fiscal year ended 31 December 2024

Notes to the Consolidated Financial Statements (cont.)

All tangible fixed assets, i.e. machinery and equipment under "Quang Phu Towel Factory - Phase 1", "Quang Phu Towel Factory - Phase 2" projects and Quang Phu Towel Factory in Quang Son Commune, Ninh Son District, Ninh Thuan Province, of which the carrying value is totally VND 148.220.448.452, have been mortgaged to secure the loan of the Group from Vietcombank (see Note No. V.22).

Some tangible fixed assets, i.e. "Narrow horizontal cutting machine", "Yamato high-speed electronic catalog rotary overlock machine" and "Automatic dismantling stringing machine", of which the carrying value is VND 3.879.618.860, have been mortgaged to secure the loan of the Group from VietinBank – Ho Chi Minh City Branch (see Note No. V.22a).

10. Financial leased assets

| | Machinery and equipment | Vehicles | Total |
|--|--|---------------|------------------|
| Historical costs | 90 10 | | |
| Beginning balance | 97.908.880.314 | 2.550.974.243 | 100.459.854.557 |
| Financial leases during the year | 34.856.428.559 | 520.000.000 | 35.376.428.559 |
| Acquisition of financial leased assets | (13.717.632.454) | | (13.717.632.454) |
| Ending balance | 119.047.676.419 | 3.070.974.243 | 122.118.650.662 |
| Depreciation | | | |
| Beginning balance | 6.506.626.029 | 102.203.784 | 6.608.829.813 |
| Depreciation during the year | 7.367.752.033 | 376.649.552 | 7.744.401.585 |
| Acquisition of financial leased assets | (3.919.311.638) | 185 | (3.919.311.638) |
| Ending balance | 9.955.066.424 | 478.853.336 | 10.433.919.760 |
| Carrying values | | | |
| Beginning balance | 91.402.254.285 | 2.448.770.459 | 93.851.024.744 |
| Ending balance | 109.092.609.995 | 2.592.120.907 | 111.684.730.902 |

After the completion of lease term or premature payment for all leases and if the Group has performed all obligations as in the agreement stipulated in financial lease contract, the lessor commits to selling these leased assets to the Group at the nominal price.

11. Intangible fixed assets

| Initial costs | Amortization | Carrying values |
|-----------------------------|--------------|---------------------------------------|
| 583.927.273 | 463.309.060 | 120.618.213 |
| 5 (MONTHUR ADMINISTRATION) | 12.061.812 | |
| 583.927.273 | 475.370.872 | 108.556.401 |
| | 583.927.273 | 583.927.273 463.309.060 12.061.812 |

(*) In which, initial costs of intangible fixed assets fully amortized but still in use are VND 403.000.000.

12. Construction-in-progress

| Beginning balance | Increases during the year | Inclusion into fixed assets and financial leased assets during the year | Inclusion into expenses | Ending balance |
|-------------------|---|--|--|--|
| | 44.811.219.226 | (40.441.881.411) | (2.497.983.203) | 1.871.354.612 |
| 1.703.961.819 | 17.001.299.804 | (10.439.291.665) | (3.254.952.100) | 5.011.017.858 |
| 1 407 780 001 | _ | #S | × | 1.407.780.001 |
| - | 7.172.224.627 | (5.115.114.092) | (982.505.700) | 1.074.604.835 |
| 296.181.818 | 9.829.075.177 | (5.324.177.573) | (2.272.446.400) | 2.528.633.022 |
| 1.703.961.819 | 61.812.519.030 | (50.881.173.076) | (5.752.935.303) | 6.882.372.470 |
| | 1.703.961.819 1.407.780.001 296.181.818 | balance the year - 44.811.219.226 1.703.961.819 17.001.299.804 1.407.780.001 - - 7.172.224.627 296.181.818 9.829.075.177 | Beginning balance Increases during the year assets and financial leased assets during the year - 44.811.219.226 (40.441.881.411) 1.703.961.819 17.001.299.804 (10.439.291.665) 1.407.780.001 - - - 7.172.224.627 (5.115.114.092) 296.181.818 9.829.075.177 (5.324.177.573) | Beginning balance Increases during the year assets and financial leased assets during the year Inclusion into expenses - 44.811.219.226 (40.441.881.411) (2.497.983.203) 1.703.961.819 17.001.299.804 (10.439.291.665) (3.254.952.100) 1.407.780.001 - - - 296.181.818 9.829.075.177 (5.324.177.573) (2.272.446.400) |

CÔN

Address: No. 48 Tang Nhon Phu Street, Quarter 18, Tang Nhon Phu B Ward, Thu Duc City, Ho Chi Minh City CONSOLIDATED FINANCIAL STATEMENTS

For the fiscal year ended 31 December 2024

Notes to the Consolidated Financial Statements (cont.)

13. Deferred income tax assets

Unrecognized deferred income tax assets

The Group has not recognized deferred income tax assets for the following items:

| | Ending balance | Beginning balance |
|---|-----------------|-------------------|
| Temporarily deductible difference | 81.676.486.842 | 94.413.007.473 |
| Accrued expenses | 4.089.822.379 | 5.061.066.905 |
| Provisions for payables | 62.473.188.366 | 62.473.188.366 |
| Non-deductible loan interest expenses (i) | 15.113.476.097 | 26.878.752.202 |
| Taxable loss (ii) | 88.947.721.291 | 232.194.236.862 |
| Total | 170.624.208.133 | 326.607.244.335 |

- (i) In accordance with the Government's Decree No. 132/2020/NĐ-CP dated 05 November 2020, from the tax period of 2019 onwards, the non-deductible loan interest is carried forward to the next tax period for the determination of total deductible loan interest if the actually incurred loan interest in the next tax period is lower than the amount of prescribed deductible loan interest. The loan interest may be carried forward for a maximum consecutive period of 5 years, counting from the year following the year of incurring non-deductible loan interest. Deferred income tax assets are not recognized since there is little possibility on use of such loan interest expenses.
- (ii) According to the current Law on Corporate Income Tax, the loss of any tax year is brought forward to offset against the profit of the following years for the maximum period of 5 years from year after the loss suffering year and the temporary differences can be deducted without any limit on time. Deferred income tax assets are not recognized for these accounts since there is little possibility on the availability of taxable income in the future against which these accounts can be used.

14. Goodwill

| Initial costs | 589 |
|----------------------------|----------------|
| Beginning balance | 39.366.504.802 |
| Ending balance | 39.366.504.802 |
| EX. | 1 _ 18 |
| Amount allocated | |
| Beginning balance | 28.540.715.981 |
| Allocation during the year | 3.936.650.480 |
| Ending balance | 32.477.366.461 |
| Carrying value | |
| Beginning balance | 10.825.788.821 |
| Ending balance | 6.889.138.341 |

15. Short-term trade payables

| | Ending balance | Beginning balance |
|---|-----------------|-------------------|
| Payables to related parties | 162.482.464.291 | 153.417.756.091 |
| Coats Phong Phu Limited Liability Company | 160.984.769.508 | 113.580.209.519 |
| Nha Trang Textile & Garment Joint Stock Company | 1.465.953.176 | 39.837.546.572 |
| Towel Woven Joint Stock Company - Nam Dinh Textile Garment | 31.741.607 | - S |
| Payables to other suppliers | 102.285.763.346 | 108.853.640.278 |
| Total | 264.768.227.637 | 262.271.396.369 |
| | | |

The Group has no overdue trade payables.

G TY

315

G T

M HL

· VÀ T

Address: No. 48 Tang Nhon Phu Street, Quarter 18, Tang Nhon Phu B Ward, Thu Duc City, Ho Chi Minh City CONSOLIDATED FINANCIAL STATEMENTS

For the fiscal year ended 31 December 2024

Notes to the Consolidated Financial Statements (cont.)

16. Short-term advances from customers

| New Year of the Control of the Contr | Ending balance | Beginning balance |
|--|---------------------------------------|-------------------|
| Advances from related parties | 9.984.020.760 | 9.984.020.760 |
| Vietnam National Textile and Garment Group | 21.442.860 | 21.442.860 |
| Vietnam Textile Garment Materials Trading and | | |
| Manufacturing Joint Stock Company | 9.962.577.900 | 9.962.577.900 |
| Advances from other customers | 129.003.286.926 | 127.455.233.173 |
| Advances from customers with respect to the transfer | | |
| of terrace houses of Residence Area project in Phuoc | | |
| Long B Ward (see Notes No. VIII.4 and VIII.6) | 115.401.827.748 | 115.401.827.748 |
| Vinh Phuong Trading Production Company Limited | · · · · · · · · · · · · · · · · · · · | 2.165.201.342 |
| Other customers | 13.601.459.178 | 9.888.204.083 |
| Total | 138.987.307.686 | 137.439.253.933 |
| · : | | |

17. Taxes and other obligations to the State Budget

Details of taxes and other obligations to the State Budget are presented in the attached Appendix 02.

Value added tax (VAT)

The Group companies have to pay VAT in accordance with the deduction method. The VAT rates applied are as follows:

Leasing, trading fiber: (*)
Using water, trading cotton, scraps: 05%

(*) For the period from 01 January 2024 to 30 June 2024, the VAT rate applied to some goods and services is 8% according to the Government's Decree No. 94/2023/ND-CP dated 28 December 2023 stipulating the VAT reduction policy under the Resolution No. 110/2023/QH15 dated 29 November 2023 of the National Assembly. For the period from 01 July 2024 to 31 December 2024, the VAT rate applied to some goods and services is 8% according to the Government's Decree No. 72/2024/ND-CP dated 30 June 2024 stipulating the VAT reduction policy under the Resolution No. 142/2024/QH15 dated 29 June 2024 of the National Assembly.

Import-export duties

The Group companies have declared and paid these duties in line with the Customs' notices.

Corporate income tax

According to the Investment Incentive Certificate No. 43121000136 dated 26 April 2011 granted by the People's Committee of Ninh Thuan Province to Corporation's project in difficult social-economic areas and the Official Letter No. 979/CT-TTHT dated 25 March 2014 of the Tax Department of Ninh Thuan Province giving guidance on corporate income tax incentives, Phong Phu Home Textile Joint Stock Company is applied the preferential tax rate of 10% in 15 years (i.e. from 2012 to 2026), exempted from tax in 4 years (i.e. from 2013 to 2016) and reduced 50% of tax payable in 9 following years (i.e. from 2017 to 2025).

Income from other activities is subject to the tax rate of 20% on taxable income.

Other Group companies have to pay corporate income tax on taxable income at the rate of 20%.

The Group's corporate income tax payable during the year includes:

| | Current year | Previous year |
|--|---------------|---------------|
| Phong Phu Corporation | 29.729.199 | • |
| Phong Phu Home Textile Joint Stock Company | 2.968.915.033 | 2.899.099.478 |
| Nam Duong Phu Joint Stock Company | 484.098.341 | 92.262.968 |
| Total | 3.482.742.573 | 2.991.362.446 |



Address: No. 48 Tang Nhon Phu Street, Quarter 18, Tang Nhon Phu B Ward, Thu Duc City, Ho Chi Minh City CONSOLIDATED FINANCIAL STATEMENTS

For the fiscal year ended 31 December 2024

Notes to the Consolidated Financial Statements (cont.)

Determination of corporate income tax liability of the Group companies is based on currently applicable regulations on tax. Nonetheless, these tax regulations may change from time to time and tax regulations applicable to variety of transactions can be interpreted differently. Hence, the tax amounts presented in the Consolidated Financial Statements can be changed upon the inspection of tax authorities.

Natural resources tax

The Group companies have to pay natural resource tax for the activity of exploiting underground water.

Land rental, property tax

The Corporation has to pay land rental for the land lots being used according to the notices of the tax department.

The Corporation made retroactive adjustment for the land rental and fines for late payment by 2024 for the land lot at No. 2 Truong Chinh Street, Tay Thanh Ward, Tan Phu District, Ho Chi Minh City according to the Notices No. 09/TB-CCTTP dated 20 March 2024, No. 253487/TB-TB07-CTTTP dated 09 April 2024 and No. 14791/TB-CCTTP dated 30 October 2024 of Tan Phu District Tax Department (see Note No. VIII.5).

Other taxes

The Group companies have declared and paid these taxes in line with the prevailing regulations.

18. Payables to employees

This item reflects salary, bonus to be paid to employees.

19. Short-term accrued expenses

| | Ending balance | Beginning balance |
|--|----------------|-------------------|
| Loan interest expenses | 976.018.244 | 868.496.364 |
| Utility expenses | 3.552.006.566 | 3.408.494.183 |
| Commission | 1.302.331.245 | 1.024.077.158 |
| Payment for reaching sales target, supermarket | | |
| support | 347.068.683 | 428.339.058 |
| Advertising expenses | 1.020.000.000 | 8 -1 |
| Welfares for employees | 31 T 35 | 683.775.592 |
| Other short-term accrued expenses | 3.185.873.850 | 2.009.905.447 |
| Total | 10.383.298.588 | 8.423.087.802 |
| - | | |

20. Unearned revenues

20a. Short-term unearned revenues

| Ending balance | Beginning balance |
|----------------|---|
| 3.157.462.000 | 3.157.462.000 |
| | S . |
| 3.157.462.000 | 3.157.462.000 |
| | A Language |
| 872.479.115 | 282.547.981 |
| 4.029.941.115 | 3.440.009.981 |
| | 3.157.462.000 3.157.462.000 872.479.115 |





Address: No. 48 Tang Nhon Phu Street, Quarter 18, Tang Nhon Phu B Ward, Thu Duc City, Ho Chi Minh City CONSOLIDATED FINANCIAL STATEMENTS

For the fiscal year ended 31 December 2024

Notes to the Consolidated Financial Statements (cont.)

20b. Long-term unearned revenues

| | Ending balance | Beginning balance |
|---|-----------------------|-------------------|
| Unearned revenues earned from related party | 17.366.041.000 | 20.523.503.000 |
| Coats Phong Phu Limited Liability Company - | | |
| Prepayment for leasing fixed assets (*) | 17.366.041.000 | 20.523.503.000 |
| Unearned revenues earned from other organizations | | |
| and individuals | 3.131.606.770 | 3.963.573.071 |
| Vinh Phuong Trading Production Company Limited - | | |
| Investment for expanding Denim 1 Textile Factory | 3.131.606.770 | 3.963.573.071 |
| Total _ | 20.497.647.770 | 24.487.076.071 |
| | | |

(*) This item reflects unearned revenues related to the prepaid factory rental of Coats Phong Phu Limited Liability Company to 30 June 2031.

21. Other payables

21a. Other short-term payables

| | Ending balance | Beginning balance |
|---|-----------------|-------------------|
| Payables to related party | 55.166.499.398 | 40.488.480.033 |
| Vietnam National Textile and Garment Group - Loan | 8 | |
| interest expenses | 2.794.184.998 | 3.079.684.033 |
| Vietnam National Textile and Garment Group - | | |
| Dividends payable | 52.372.314.400 | 37.408.796.000 |
| Payables to other organizations and individuals | 75.990.698.924 | 62.757.696.254 |
| An Tam Investment Development Joint Stock | 2 | |
| Company - Receipt of business cooperation capital | 19.500.000.000 | 19.500.000.000 |
| Dividends payable | 53.293.689.860 | 37.954.590.235 |
| Other short-term payables | 3.197.009.064 | 5.303.106.019 |
| Total | 131.157.198.322 | 103.246.176.287 |

21b. Other long-term payables

| | Ending balance | Beginning balance |
|---|----------------|-------------------|
| Lien Phuong Textile & Garment Corporation - | | |
| Receipt of long-term capital contribution | 5.226.000.000 | 5.226.000.000 |
| Receipt of long-term deposits and mortgages | 8.665.296.000 | 4.700.000.000 |
| Total | 13.891.296.000 | 9.926.000.000 |
| · · · · · · · · · · · · · · · · · · · | | |

21c. Overdue debts

The Group has no other overdue payables.

22. Borrowings and financial leases

22a. Short-term borrowings and financial leases

| | Ending balance | Beginning balance |
|--|-----------------|-------------------|
| Current portions of long-term loans payable to related party | 16.438.837.322 | 14.250.503.699 |
| Vietnam National Textile and Garment Group (see | | |
| Note No. V.22b) | 16.438.837.322 | 14.250.503.699 |
| Short-term loans and financial leases payable to | | |
| other organizations and individuals | 357.823.500.913 | 388.333.294.688 |
| Short-term loans from banks (*) | 281.070.539.960 | 305.420.464.768 |
| BIDV | 8.980.019.302 | |
| VietinBank | 94.654.835.424 | 65.080.657.370 |
| | | |

G

cô

Address: No. 48 Tang Nhon Phu Street, Quarter 18, Tang Nhon Phu B Ward, Thu Duc City, Ho Chi Minh City CONSOLIDATED FINANCIAL STATEMENTS

For the fiscal year ended 31 December 2024

Notes to the Consolidated Financial Statements (cont.)

| | Ending balance | Beginning balance |
|--|-----------------------|-------------------|
| Vietcombank | 168.538.506.791 | 184.337.182.129 |
| ACB | 8.897.178.443 | 49.938.994.448 |
| VIB | D 1 3= | 6.063.630.821 |
| Short-term loans from other individuals (see Note | | |
| No. V.22b) | 71.472.960.953 | 70.632.567.208 |
| Current portions of long-term loans (see Note No. | | |
| V.22b) | - | 1.920.000.000 |
| Current portions of financial leases (see Note No. | 34 | |
| V.22b) | 5.280.000.000 | 10.360.262.712 |
| Total | 374.262.338.235 | 402.583.798.387 |

(*) The short-term loans from banks are to supplement working capital.

In which:

- The loan of Phong Phu Home Textile Joint Stock Company from VietinBank as of 31 December 2024 for an amount of VND 91.684.173.464 (beginning balance: VND 47.146.763.352) is secured by mortgaging receivables and inventories with values of VND 60.000.000.000 and VND 40.000.000.000 respectively, and assets, including "Narrow horizontal cutting machine", "Yamato high-speed electronic catalog rotary overlock machine" and "Automatic dismantling stringing machine" (see Notes No. V.3, V.7 and V.9).
- The loan of Phong Phu Home Textile Joint Stock Company from Vietcombank as of 31 December 2024 for an amount of VND 163.522.094.367 (beginning balance: VND 172.922.885.899) is secured by mortgaging Quang Phu Towel Factory Phase 1 in Quang Son Commune, Ninh Son District, Ninh Thuan Province; Quang Phu Towel Factory Phase 2 in Quang Son Commune, Ninh Son District, Ninh Thuan Province; used machinery and equipment, i.e. 18 Tsudakoma air jet looms, compressed air system and electrical power system, 12 Toyota weaving machines, 1 Tumbler machine, 1 Texpa automatic horizontal sewing machine, 8 yarn spinning machines, 4 weaving machines, other machinery and equipment, and rotating goods with the minimum mortgaged value of VND 245.000.000.000 (see Notes No. V.7 and V.9).
- The loan of Phong Phu Home Textile Joint Stock Company from ACB Saigon Branch as of 31 December 2024 for an amount of VND 3.218.071.797 (beginning balance: VND 49.938.994.448) is secured by mortgaging the Group's claims on some trade receivables (see Notes No. V.3).

The Group is solvent over short-term loans and financial leases.

Details of increase/(decrease) of short-term loans and financial leases during the year are presented in the attached Appendix 03.

22b. Long-term borrowings and financial leases

| | Ending balance | Beginning balance |
|---|-----------------|----------------------|
| Long-term loans payable to related party | 516.330.778.162 | 509.186.881.533 |
| Vietnam National Textile and Garment Group (i) | 516.330.778.162 | 509.186.881.533 |
| Long-term loans and financial leases payable to other organizations and individuals | 71.457.800.923 | 51.877.333.602 |
| Long-term loans from bank | 6.325.404.134 | - 1 - 2 - |
| Vietcombank (ii) | 6.325.404.134 | - |
| Financial leases | 65.132.396.789 | 51.877.333.602 |
| Vietcombank Financial Leasing Co., Ltd. (iii) | 65.132.396.789 | 51.829.355.539 |
| Chailease International Leasing Company Limited (iv) | - I = | 47.978.063 |
| Total | 587.788.579.085 | 561.064.215.135 |
| | | |

ON

DÁI

Address: No. 48 Tang Nhon Phu Street, Quarter 18, Tang Nhon Phu B Ward, Thu Duc City, Ho Chi Minh City CONSOLIDATED FINANCIAL STATEMENTS

For the fiscal year ended 31 December 2024

Notes to the Consolidated Financial Statements (cont.)

- The loan from Vietnam National Textile and Garment Group is to restructure finance, pay non-current liabilities from credit institutions according commitments of Vietnam National Textile and Garment Group with ADB and the Ministry of Finance. This loan is secured by mortgaging some fixed assets (see Note No. V.9).
- The loan of Phong Phu Home Textile Joint Stock Company from Vietcombank Ninh Thuan Branch according to the Contract No. 0312/NTH/2024/CD dated 05 June 2024 is to invest in machinery and equipment and to construct warehouse for towel production capacity. The maximum loan amount is VND 44.000.000.000 and the interest rate is specified in each loan disbursement (adjusted every 6 months). The loan term is 84 months, starting from the first disbursement date. This loan is secured by mortgaging assets, i.e. machinery and equipment formed from the loan capital for "Towel Production Capacity Investment" Project; Quang Phu Towel Factory Phase 1 in Quang Son Commune, Ninh Son District, Ninh Thuan Province; Quang Phu Towel Factory Phase 2 in Quang Son Commune, Ninh Son District, Ninh Thuan Province; system of machinery and equipment of the project "Quang Phu Towel Factory 1"; system of machinery and equipment of the project "Quang Phu Towel Factory 2", and rotating goods with a minimum mortgage value of VND 245.000.000.000 (see Notes No. (see Notes No. V.7 and V.9).
- The financial leases from Vietcombank Financial Leasing Co., Ltd. Ho Chi Minh City Branch are according to the following contracts:
 - The loan of USD 512.960,00 according to the Contract No. 90.22.04/CTTC dated 07 June 2022 is to lease stenter machine, cross-sectioner and mold control system. The lease term is 84 months. The principal and interest are repaid monthly. The purchase value of assets upon expiry of the lease term is VND 16.000.000.
 - The loan of USD 23.631,20 according to the Contract No. 90.22.12/CTTC dated 19 September 2022 is to lease cone excavator, vacuum system and pneumatic connector. The lease term is 84 months. The principal and interest are repaid monthly. The purchase value of assets upon expiry of the lease term is VND 800.000.
 - The loan of USD 42.504,00 according to the Contract No. 90.22.13/CTTC dated 19 September 2022 is to lease colorimeter and Datacolor Match Textile software. The lease term is 84 months. The principal and interest are repaid monthly. The purchase value of assets upon expiry of the lease term is VND 1.400.000.
 - The loan of EUR 340.080,00 according to the Contract No. 90.22.06/CTTC dated 05 August 2022 is to lease 2 high-pressure dyeing machines. The lease term is 84 months. The principal and interest are repaid monthly. The purchase value of assets upon expiry of the lease term is VND 11.000.000.
 - The loan of VND 5.795.280.000 according to the Contract No. 90.22.07/CTTC dated 29 August 2022 is to lease Tumbler dryers, gas recycling systems, humidity readers and controls. The lease term is 84 months. The purchase value of assets upon expiry of the lease term is VND 7.500.000.
 - The loan of USD 1.504.349,6 according to the Contract No. 90.22.11/CTTC dated 19 September 2022 is to lease Toyota air loom. The lease term is 84 months. The purchase value of assets upon expiry of the lease term is VND 47.500.000.
 - The loan of USD 34.400,00 according to the Contract No. 90.22.15/CTTC dated 18 November 2022 is to lease cotton transport truck. The lease term is 84 months. The purchase value of assets upon expiry of the lease term is VND 1.100.000.
 - The loan of VND 664.549.983 according to the Contract No. 90.23.01/CTTC dated 27 February 2023 is to lease Knotmaster splicing machine and accompanying accessories. The lease term is 84 months. The purchase value of assets upon expiry of the lease term is VND 900.000.
 - The loan of VND 978.160.000 according to the Contract No. 90.23.04/CTTC dated 05 April 2023 is to lease a Fortuner car. The lease term is 84 months. The purchase value of assets upon expiry of the lease term is VND 1.500.000.
 - The loan of VND 989.600.000 according to the Contract No. 90.23.14/CTTC dated 15 December 2023 is to lease a Fortuner car. The lease term is 84 months. The purchase value of assets upon expiry of the lease term is VND 1.400.000.

N

TY

4 HUL

/À TL

C

Address: No. 48 Tang Nhon Phu Street, Quarter 18, Tang Nhon Phu B Ward, Thu Duc City, Ho Chi Minh City CONSOLIDATED FINANCIAL STATEMENTS

For the fiscal year ended 31 December 2024

Notes to the Consolidated Financial Statements (cont.)

- The loan of VND 375.374.580 according to the Contract No. 90.23.12/CTTC dated 15 November 2023 is to lease centrifugal spinning machine. The lease term is 84 months. The purchase value of assets upon expiry of the lease term is VND 550.000.
- The loan of VND 3.628.800.000 according to the Contract No. 90.23.13/CTTC dated 27 December 2023 is to lease 2 Hengtai automatic cross cutters. The lease term is 84 months. The purchase value of assets upon expiry of the lease term is VND 5.000.000.
- The loan of VND 449.280.000 according to the Contract No. 90.24.02/CTTC dated 24 April 2024 is to lease a 3-ton diesel forklift. The lease term is 60 months. The purchase value of assets upon expiry of the lease term is VND 600.000.
- The loan of VND 26.240.000.000 according to the Contract No. 90.24.10/CTTC dated 12 August 2024 is to lease OE spinning production line. The lease term is 60 months. The purchase value of assets upon expiry of the lease term is VND 33.000.000.
- (iii) The financial lease of Phong Phu Home Textile Joint Stock Company from Chailease International Leasing Company Limited for an amount of VND 2.111.035.190 according to the Contract No. C201036902 dated 27 November 2020 is to purchase 10-color cotton printing line system. The lease term is 48 months up to 11 December 2024. The principal and interest are repaid monthly. The purchase value of assets upon expiry of the lease term is VND 2.973.289. This loan was prematurely paid off by Phong Phu Home Textile Joint Stock Company during the year.

The Group is solvent over long-term loans and financial leases.

Repayment schedule of long-term loans and financial leases is as follows:

| | Total debts | 1 year or less | More than 1 year to 5 years | More than 5 years |
|----------------------------|-----------------|----------------|-----------------------------|-------------------|
| Ending balance | | | | |
| Long-term loans from banks | 6.325.404.134 | - | | 6.325.404.134 |
| Long-term loans from other | | | | |
| organizations | 532.769.615.484 | 16.438.837.322 | 84.422.609.147 | 431.908.169.015 |
| Financial leases | 70.412.396.789 | 5.280.000.000 | 61.164.159.429 | 3.968.237.360 |
| Total | 609.507.416.407 | 21.718.837.322 | 145.586.768.576 | 442.201.810.509 |
| Beginning balance | | | | |
| Long-term loans from | | | | |
| individuals | 525.357.385.232 | 16.170.503.700 | 73.184.298.000 | 436.002.583.532 |
| Financial leases | 62.237.596.314 | 10.360.262.711 | 39.235.329.752 | 12.642.003.851 |
| Total | 587.594.981.546 | 26.530.766.411 | 112.419.627.752 | 448.644.587.383 |

Details of increases/(decreases) of long-term loans and financial lease during the year are presented in the attached Appendix 03.

22c. Overdue borrowings and financial leases

The Group has no overdue loans and financial leases.

23. Provisions for short-term payables

In 2021, based on the judgement dated 18 December 2021 of the People's Court of Ho Chi Minh City on the violation of Saigon Agriculture Incorporation regarding the transfer of the Residence Area project in Quarter 4, Phuoc Long B Ward, Thu Duc City, Ho Chi Minh City, the Group made a provision for loss payable to Saigon Agriculture Incorporation on the basis of the loss determined as at the transfer date for an amount of VND 62.473.188.366. Accordingly, the provision for loss is made on the basis of the land area of 9.568 m² (corresponding to the adjacent land area, for which capital was mobilized and signed the transfer contract) and the loss rate was determined at 28% of the capital contributed by Saigon Agriculture Incorporation.





Address: No. 48 Tang Nhon Phu Street, Quarter 18, Tang Nhon Phu B Ward, Thu Duc City, Ho Chi Minh City CONSOLIDATED FINANCIAL STATEMENTS

For the fiscal year ended 31 December 2024

Notes to the Consolidated Financial Statements (cont.)

24. Bonus and welfare funds

| e | Beginning balance | Increases due to extraction from profit | Disbursement during the year | Ending balance |
|--------------------|----------------------|---|---------------------------------|----------------|
| Bonus fund | 11.568.294.582 | 16.827.860.988 | (20.172.934.331) | 8.223.221.239 |
| Welfare fund | 657.094.501 | 6.000.000.000 | (4.740.670.216) | 1.916.424.285 |
| Bonus fund for the | | | | |
| Executive Board | 2.827.447.219 | 18.206.322.095 | (17.612.528.095) | 3.421.241.219 |
| Total | 15.052.836.302 | 41.034.183.083 | (42.526.132.642) | 13.560.886.743 |

25. Owner's equity

25a. Statement of the changes in owner's equity

Information on the changes in owner's equity is presented in the attached Appendix 04.

25b. Details of owner's capital

| | Ending balance | Beginning balance |
|--|-----------------|-------------------|
| Vietnam National Textile and Garment Group | 374.087.960.000 | 374.087.960.000 |
| Other shareholders | 372.620.950.000 | 372.620.950.000 |
| Total | 746.708.910.000 | 746.708.910.000 |

25c. Shares

| | Ending balance | Beginning balance |
|--|---|-------------------|
| Number of shares registered to be issued | 74.670.891 | 74.670.891 |
| Number of shares sold to the public | 74.670.891 | 74.670.891 |
| - Common shares | 74.670.891 | 74.670.891 |
| - Preferred shares | - | |
| Number of shares repurchased | - | - |
| - Common shares | - · · · · · · · · · · · · · · · · · · · | · · |
| - Preferred shares | i s. | - |
| Number of outstanding shares | 74.670.891 | 74.670.891 |
| - Common shares | 74.670.891 | 74.670.891 |
| - Preferred shares | 72 | V = |

Face value per outstanding share: VND 10.000.

25d. Profit distribution

During the year, the Corporation distributed the 2023 profit in accordance with the Resolution No. 142/NQ-DHDCD/PP dated 16 May 2024 of 2024 Annual General Meeting of Shareholders as follows:

| | Amount to be distributed | Dividends advanced in the previous year | Amount distributed in the current year |
|---|--|--|--|
| Distribution of dividends to shareholders | 224.012.673.000 | 186.677.227.500 | 37.335.445.500 |
| Appropriation for investment and | | | |
| development fund | 17.529.434.000 | :=. | 17.529.434.000 |
| Appropriation for bonus and welfare | | | W SHIR BETWEEN DEED CONSIDERAN |
| funds | 17.529.434.000 | | 17.529.434.000 |
| | | | |
| | | | |
| | 10 517 660 000 | 7 | 10.517.660.000 |
| () : [[[[[[[[[[[[[[[[[[| 10.517.000.000 | | 10.517.000.000 |
| over target (10% of extra-profit) | 6.099.134.000 | | 6.099.134.000 |
| | Appropriation for investment and development fund Appropriation for bonus and welfare funds Appropriation for bonus to the Board of Management, the Supervisory Board, the Executive Board and hospitality expenditure (3%) Appropriation for bonus for reaching | Distribution of dividends to shareholders Appropriation for investment and development fund Appropriation for bonus and welfare funds Appropriation for bonus to the Board of Management, the Supervisory Board, the Executive Board and hospitality expenditure (3%) Appropriation for bonus for reaching | Distribution of dividends to shareholders Appropriation for investment and development fund Appropriation for bonus and welfare funds Appropriation for bonus to the Board of Management, the Supervisory Board, the Executive Board and hospitality expenditure (3%) Appropriation for bonus for reaching Amount to be distributed 224.012.673.000 186.677.227.500 - 17.529.434.000 - 17.529.434.000 - 10.517.660.000 - 10.517.660.000 |



Address: No. 48 Tang Nhon Phu Street, Quarter 18, Tang Nhon Phu B Ward, Thu Duc City, Ho Chi Minh City CONSOLIDATED FINANCIAL STATEMENTS

For the fiscal year ended 31 December 2024

Notes to the Consolidated Financial Statements (cont.)

Additionally, the Corporation made the 1st advance and the 2nd advance of 2024 dividends as follows:

- According to the Decision No. 172/QĐ-HĐQT dated 13 June 2024 of the Board of Management, and the Notice No. 173/TB-PP dated 13 June 2024, the Corporation made the 1st advance of 2024 dividends at the rate of 6%/face value. The final date for registration to exercise the dividend advance right is 28 June 2024, and the dividend payment date is 26 July 2024 onwards, with the amount of VND 44.802.534.600.
- According to the Decision No. 378/QĐ/HĐQT dated 16 December 2024 of the Board of Management, the Notices No. 379/TB-PP dated 16 December 2024, No. 413/TB-PP dated 31 December 2024, and the Decision No. 411/QĐ-HĐQT dated 31 December 2024, regarding the adjustment of the closing date for registration of 2024 dividend payment right, the Corporation made the 2nd advance of 2024 dividends at the rate of 14%/face value. The final date for registration to exercise the dividend advance right is 13 January 2025. The Corporation recognized the 2nd advance of 2024 dividends with the amount of VND 104.539.247.400 at item "Other short-term payables" (code 319) in the Consolidated Balance Sheet.

26. Off-Consolidated balance sheet items

26a. Foreign currencies

| | Ending balance | Beginning balance |
|-----------------|----------------|-------------------|
| US Dollar (USD) | 1.475.828,95 | 1.444.432,82 |
| Euro (EUR) | 751,64 | 1.318,04 |

26b. Treated doubtful debts

| | Ending | balance | Beginnin | g balance | |
|---------------------------------|-------------------|---------------|-------------------|---------------|-------------------------|
| * | Original currency | VND | Original currency | VND | Reasons for writing off |
| G.F.G SRL | 76.693,80 | 1.795.401.858 | 76.693,80 | 1.795.401.858 | Irrecoverable |
| Sky Imports | 46.947,60 | 1.099.043.316 | 46.947,60 | 1.099.043.316 | Irrecoverable |
| Bach Viet Production Trading | | | | | |
| Service Co., Ltd. | - | 591.750.229 | . | 591.750.229 | Irrecoverable |
| Other customers | 20.987,04 | 1.495.611.265 | 20.987,04 | 1.495.611.265 | Irrecoverable |
| Total | 27 | 4.981.806.668 | | 4.981.806.668 | |

VI. ADDITIONAL INFORMATION ON THE ITEMS OF THE CONSOLIDATED INCOME STATEMENT

1. Revenue from sales of goods and provisions of services

1a. Gross revenue

| | Current year | Previous year |
|--|-------------------|-------------------|
| Revenue from sales of finished goods | 1.824.172.245.220 | 1.467.398.508.766 |
| Revenue from sales of merchandise, provision | ons of | |
| services | 413.733.610.587 | 286.504.370.392 |
| Revenue from sales of real estate | 148.645.997 | 619.877.344 |
| Total | 2.238.054.501.804 | 1.754.522.756.502 |
| | - | |

1b. Revenue from sales of goods and provisions of services to related parties

Apart from sales of goods and service provisions to joint ventures and associates presented in Note No. V.2b, the Group has sales of goods and service provision to other related parties which are not subsidiaries, joint ventures and associates as follows:

| | Current year | Previous year |
|--|----------------|----------------|
| Phong Phu International Joint Stock Company Service provisions | 16.391.493.534 | 14.981.054.966 |

CÔ

HO

TRÁCH

Address: No. 48 Tang Nhon Phu Street, Quarter 18, Tang Nhon Phu B Ward, Thu Duc City, Ho Chi Minh City CONSOLIDATED FINANCIAL STATEMENTS

For the fiscal year ended 31 December 2024

Notes to the Consolidated Financial Statements (cont.)

| | | Current year | Previous year |
|----|--|-------------------|--|
| | Hoa Tho Textile - Garment Joint Stock | | |
| | Corporation | | 2 222 261 262 |
| | Service provisions | 2.251.027.071 | 2.008.961.060 |
| | Phuoc Loc Joint Stock Company | | |
| | Sales of merchandise, finished goods | 70.842.612.052 | 48.025.067.514 |
| | Service provisions | 7.849.603.204 | 5.789.008.155 |
| 2. | Revenue deductions | | |
| | | Current year | Previous year |
| | Trade discounts | 1.262.156.956 | 808.139.034 |
| | Sales returns | 4.114.914.166 | 4.292.420.831 |
| | Sales allowances | 729 | 40.800.000 |
| | Total | 5.377.071.122 | 5.141.359.865 |
| 3. | Costs of sales | 9 | |
| ٥. | Costs of sales | Current year | Previous year |
| | Costs of finished goods sold | 1.489.568.197.518 | 1.174.997.101.258 |
| | Costs of merchandise, services provided | 316.278.929.472 | 233.627.689.675 |
| | Costs of real estate sold | 510.270.525.112 | 645.454.545 |
| | Reversal of allowance for devaluation of inventories | (2.319.154.389) | (7.632.810.616) |
| | Total | 1.803.527.972.601 | 1.401.637.434.862 |
| | · · | | 8 |
| 4. | Financial income | | |
| | | Current year | Previous year |
| | Demand deposit interest | 68.248.700 | 130.590.492 |
| | Term deposit interest | 23.319.517.976 | 24.839.409.805 |
| | Dividends and profit shared | 9.751.686.000 | 8.841.570.000 |
| | Exchange gain arising | 13.166.379.186 | 9.471.948.157 |
| | Other income | 2.243.757.815 | K T |
| | Other financial income | | |
| | Total | 48.549.589.677 | 43.283.518.454 |
| 5. | Financial expenses | The street | |
| | | Current year | Previous year |
| | Loan interest expenses | 54.671.580.549 | 59.352.205.703 |
| | Exchange loss arising | 6.264.274.081 | 6.700.054.973 |
| | Exchange loss due to the revaluation of monetary | | |
| | items in foreign currencies | 22.263.262.240 | 16.843.485.309 |
| | Provisions for investment loss | 10.861.466.074 | 4.820.129.544 |
| | Support for reducing interest on deferred payment | 9.415.761.812 | First Contraction (Contraction Contraction |
| | Other financial expenses | - | 20.000.000 |
| | Total | 103.476.344.756 | 87.735.875.529 |
| | | | |

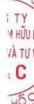
PH

ÔN

Address: No. 48 Tang Nhon Phu Street, Quarter 18, Tang Nhon Phu B Ward, Thu Duc City, Ho Chi Minh City CONSOLIDATED FINANCIAL STATEMENTS
For the fiscal year ended 31 December 2024

Notes to the Consolidated Financial Statements (cont.)

| 6. | Selling expenses | | |
|------|--|--|----------------------------|
| | | Current year | Previous year |
| | Expenses for employees | 24.363.711.618 | 16.077.726.894 |
| | Materials and supplies | 1.498.671.565 | 874.318.567 |
| | Expenses for external services | 49.425.497.961 | 45.943.073.992 |
| | Other expenses | 13.102.295.927 | 14.164.430.498 |
| | Total | 88.390.177.071 | 77.059.549.951 |
| 7. | General and administration expenses | 9 | |
| | 5. | Current year | Previous year |
| | Expenses for employees | 89.516.493.085 | 75.068.159.456 |
| | Office supplies | 7.895.156.485 | 5.319.515.531 |
| | Depreciation/(amortization) of fixed assets | 4.318.714.172 | 4.433.240.780 |
| | Allocation of goodwill | 3.936.650.480 | 3.936.650.480 |
| | Taxes, fees and legal fees | 80.618.334.105 | 78.918.175.060 |
| | Allowance/(reversal of allowance) for doubtful debts | (625.121.911) | 4.658.590.671 |
| | Expenses for external services | 61.167.428.083 | 42.197.113.300 |
| | Other expenses | 11.377.501.685 | 7.293.426.892 |
| | Total | 258.205.156.184 | 221.824.872.170 |
| 8. | Other income | | |
| 0. | other income | Current year | Previous year |
| | Gain from liquidation and disposal of fixed assets | 4.422.439.004 | 2 |
| | Fines for violation of the contract | 4.328.816.607 | 60.000.000 |
| | Other income | 145.154.243 | 64.867.296 |
| | Total | 8.896.409.854 | 124.867.296 |
| 9. | Other expenses | | |
| | | Current year | Previous year |
| | Loss from liquidation and disposal of fixed assets | 2 | 1.688.605.636 |
| | Factory transfer support | · · | 2.564.726.758 |
| | Payment of fines, compensation | 3.796.545.319 | |
| | Other expenses | 710.458.155 | 812.334.831 |
| | Total | 4.507.003.474 | 5.065.667.225 |
| 10. | Earnings per share | | |
| 10a. | Basic/diluted earnings per share | | |
| | | Current year | Previous year |
| | Accounting profit after corporate income tax of the | | |
| | Parent Company | 373.773.464.227 | 311.362.639.035 |
| | Appropriation for bonus and welfare funds | (23.382.092.574) | (9.388.278.906) |
| | Appropriation for bonus to the Board of | | |
| | Management, the Supervisory Board and the | | |
| | Executive Board | (12.239.884.623) | (11.936.555.427) |
| | Remuneration of the Board of Management and the | | |
| | Supervisory Board | (1.621.200.000) | (1.429.200.000) |
| | Profit used to calculate basic/diluted earnings per | | |
| | share | 336.530.287.030 | 288.608.604.702 |
| | The average number of ordinary shares outstanding | 기 <u>교</u> 기교 - 기교에 기교 | (<u>111일</u>) 전기점 : 고영화의 |
| | during the year | 74.670.891 | 74.670.891 |
| | Basic/diluted earnings per share | 4.507 | 3.865 |



Address: No. 48 Tang Nhon Phu Street, Quarter 18, Tang Nhon Phu B Ward, Thu Duc City, Ho Chi Minh City CONSOLIDATED FINANCIAL STATEMENTS

For the fiscal year ended 31 December 2024

Notes to the Consolidated Financial Statements (cont.)

10b. Other information

There are no transactions over the common share or potential common share from the balance sheet date until the date of these Consolidated Financial Statements.

11. Operating costs by factors

| | Current year | Previous year |
|---|-------------------|-------------------|
| Materials and supplies | 1.400.226.333.530 | 1.041.119.049.701 |
| Labor | 382.556.176.089 | 345.480.253.266 |
| Depreciation/(amortization) of fixed assets | 142.536.047.428 | 111.185.872.631 |
| Expenses for external services | 403.548.150.739 | 296.299.252.727 |
| Other expenses | 108.899.651.202 | 105.634.239.864 |
| Total | 2.437.766.358.988 | 1.899.718.668.189 |
| | | |

VII. ADDITIONAL INFORMATION ON THE ITEMS OF THE CONSOLIDATED CASH FLOW STATEMENT

During the year, the Group has the following non-cash transactions:

| | Current year | Previous year |
|--|----------------|----------------|
| Offsetting interest on loans given against loan | | |
| interest expenses | 4.821.344.802 | 9.537.942.945 |
| Acquisition of fixed assets by receiving financial | | |
| leases | 30.693.454.580 | 55.227.688.222 |

As of the balance sheet date, balances relevant to acquisition, construction of fixed assets and other non-current assets are as follows:

| | | Ending balance | Beginning balance |
|---|---|----------------|-------------------|
| • | Payables for acquisition of fixed assets | 4.729.426.540 | 94.464.601 |
| | Prepayments for acquisition of fixed assets | 3.159.977.266 | 1.678.112.146 |

VIII. OTHER DISCLOSURES

1. Contingent liabilities

The Corporation made retroactive adjustments for the land rental and the fines for late payment with respect to the land lot at No. 02 Truong Chinh Street, Tay Thanh Ward, Tan Phu District, Ho Chi Minh City accumulated to the year 2024 according to Notices of Tan Phu District Tax Department (see Note No. VIII.5).

On the other hand, the Corporation received the Notice No. 14447/TB-CTTPHCM dated 09 September 2024 of Ho Chi Minh City Tax Department regarding the land leasing rate applicable to the period from 10 April 2017 to 31 December 2024, and the Notice No. 10874/STNMT-QLD dated 21 October 2024 of the Department of Natural Resources and Environment regarding the land areas and the land use purposes, i.e. non-agricultural land for production facilities and commercial, service land, corresponding to each land area and location of land leased by the Corporation. At the reporting time, the Corporation has not received the official notice on the payable land rental from Ho Chi Minh City Tax Department and not recorded this amount in the Consolidated Financial Statements. Therefore, the land rental and fines for late payment incurred thereof, which were presented in the Consolidated Financial Statements, might be subject to changes when the tax authority officially determines the amount imposed on the Corporation.





Address: No. 48 Tang Nhon Phu Street, Quarter 18, Tang Nhon Phu B Ward, Thu Duc City, Ho Chi Minh City CONSOLIDATED FINANCIAL STATEMENTS

For the fiscal year ended 31 December 2024

Notes to the Consolidated Financial Statements (cont.)

2. Operating leased assets

As at the balance sheet date, the total minimum rental to be collected in the future from irrevocable operating leases is as follows:

| | Ending balance | Beginning balance |
|-----------------------------|-----------------|-------------------|
| 1 year or less | 66.582.964.325 | 56.445.363.656 |
| More than 1 year to 5 years | 242.571.534.374 | 178.406.423.965 |
| More than 5 years | 258.904.260.687 | 232.989.913.420 |
| Total | 568.058.759.386 | 467.841.701.041 |

3. Transactions and balances with related parties

Related parties of the Group include the key managers, individuals related to the key managers and other related parties.

3a. Transactions and balances with the key managers and their related individuals

The key managers include the Board of Management, the Supervisory Board and the Executive Board. The individuals related to the key managers are their close family members.

Transactions with the key managers and their related individuals

The Group has no sales of goods and service provisions and no other transactions with the key managers and their related individuals.

Balances with the key managers and their related individuals

The Group has no balances with the key managers and their related individuals.

Remuneration of the Board of Management, the Supervisory Board, salary of the General Director and other managers

| | Current year | Previous year |
|---|---------------|---------------|
| The Board of Management and the Supervisory Board | 904.000.000 | 756.000.000 |
| The General Director and other managers | 7.261.022.582 | 6.100.022.860 |
| Total | 8.165.022.582 | 6.856.022.860 |

3b. Transactions and balances with other related parties

Other related parties of the Group include:

| Other related parties | Relationship |
|---|---|
| Vietnam National Textile and Garment Group | Parent Company |
| Coats Phong Phu Limited Liability Company | Joint venture |
| HUD Saigon Housing and Urban Development Investment Joint Stock Company | Associate |
| Dalat Garment Joint-Stock Company | Associate |
| Phong Phu - Daewon - Thu Duc Housing Development Corporation | Associate |
| Phong Phu Trading & Investment Promotion Corporation | Associate |
| Dong Nam Textile Joint Stock Company | Associate |
| Nha Trang Textile & Garment Joint Stock Company | Associate |
| Phong Phu International Joint Stock Company | Related company of the key managers |
| Hoa Tho Textile - Garment Joint Stock Corporation | Subsidiary of Vietnam National Textile and Garment Group |
| Hoa Tho Fashion Joint Stock Company | Subsidiary of Vietnam National Textile and Garment Group |
| Towel Woven Joint Stock Company - Nam Dinh Textile Garment | |
| Lien Phuong Textile & Garment Corporation | Associate of Vietnam National Textile and Garment Group |
| Garment 10 Corporation - Joint Stock Company | Associate of Vietnam National Textile and Garment Group |



Address: No. 48 Tang Nhon Phu Street, Quarter 18, Tang Nhon Phu B Ward, Thu Duc City, Ho Chi Minh City CONSOLIDATED FINANCIAL STATEMENTS
For the fiscal year ended 31 December 2024

Notes to the Consolidated Financial Statements (cont.)

| Other related parties | Relationship |
|---|-------------------------------|
| Viet Thang Corporation | Associate of Vietnam National |
| 10 march standard Colonia and | Textile and Garment Group |
| Nha Be Garment Corporation - Joint Stock Company | Related company of the key |
| | managers |

Transactions with other related parties

Apart from transactions with joint ventures and associates and sales of goods and service provisions to Vietnam National Textile and Garment Group presented in Notes No. V.2b and sales of goods and provisions of services to other related parties, which are not associated as presented in Note VI.1b, the Group also has other following transactions with other related parties:

| Group also has other following transactions with other real | ated parties. | |
|---|---------------------------------|---------------------------------------|
| | Current year | Previous year |
| Vietnam National Textile and Garment Group | | |
| Dividends payable | 93.521.990.000 | 149.635.184.000 |
| Loan interest payable | 38.531.336.966 | 36.299.798.884 |
| Purchase of goods | 3.253.607.972 | 492.083.000 |
| Service charges | 487.303.727 | 298.860.606 |
| Sales of finished goods | 504.074.719 | 595.881.080 |
| Hue Textile Garment Joint Stock Company | | |
| Purchase of goods | 3.074.557.138 | - |
| | | |
| Vinatex - Hong Linh Joint Stock Company | | |
| Purchase of goods | 820.331.194 | |
| Phong Phu International Joint Stock Company | | |
| Dividends shared | 7.200.000.000 | |
| Sales of finished goods | 64.857.425 | <u>⊕</u> Ω |
| | | |
| Phong Phu International Joint Stock Company | 5.000.000.000 | 5 200 000 000 |
| Dividends shared | 7.200.000.000 | 7.200.000.000 |
| Sales of finished goods | 64.857.425 | 4 017 700 000 |
| Dividends payable | 2.509.687.500 | 4.015.500.000 |
| Vinatex Nam Dinh City Development Joint Stock | | |
| Company | | |
| Dividends shared | 1.651.686.000 | |
| Purchase of materials, finished goods | 85.902.532 | · · · · · · · · · · · · · · · · · · · |
| Phone I as Isint Stock Comment | | |
| Phuoc Loc Joint Stock Company Dividends shared | 900.000.000 | |
| Dividends snared | 900.000.000 | |
| Phuoc Loc Joint Stock Company | | |
| Dividends shared | 900.000.000 | 900.000.000 |
| Purchase of goods, materials | 85.312.333.418 | 64.397.577.810 |
| Dividends payable | 64.487.500 | 103.180.000 |
| Hoa Tho Textile - Garment Joint Stock Corporation | | |
| Sales of finished goods | 1.827.280 | _ |
| Service provisions | 2.251.027.071 | II a |
| Service provisions | 2,231,027,071 | |
| Hoa Tho Fashion Joint Stock Company | | (4) |
| Sales of finished goods | 5.050.140 | 128 |
| Lien Phuong Textile & Garment Corporation | | |
| Sales of finished goods | 23.009.195 | - |
| 25 10 10 10 10 10 10 10 10 10 10 10 10 10 | - ಸಾವಾವನ್ನೆ ಕೆರುತ್ತಾರೆ(ಕು.) (1) | |
| Garment 10 Corporation - Joint Stock Company | 450.005 | |
| Sales of finished goods | 458.335 | 102 |
| | | * |

Address: No. 48 Tang Nhon Phu Street, Quarter 18, Tang Nhon Phu B Ward, Thu Duc City, Ho Chi Minh City CONSOLIDATED FINANCIAL STATEMENTS

For the fiscal year ended 31 December 2024

Notes to the Consolidated Financial Statements (cont.)

| · | Current year | Previous year |
|---|--------------|------------------|
| Viet Thang Corporation Purchase of materials, finished goods | 12.166.600 | . - % |
| Nha Be Garment Corporation - Joint Stock Company Purchase of materials, finished goods | 293.292.000 | <u>~</u> |

The prices of goods and services provided to other related parties are mutually agreed prices. The purchases of goods and services from other related parties are done at the agreed prices.

Balances with other related parties

Balances with other related parties are presented in Notes No. V.3, V.4, V.15, V.16, V.21 and V.22.

The receivables from other related parties are not secured and will be paid in cash. There is no allowance for doubtful debt made for receivables from other related parties.

4. Segment information

The main segment report is business segment because the Group's business activities are organized and managed on the basis of the features of products and services provided by the Group. Each segment is a business unit which provides different products and serves different markets.

4a. Information on business segments

The Group's principal business activities:

- Manufacturing: manufacturing and consuming cloth, towels, sewing thread, embroidery thread, garments and fashion clothes.
- Others: trading fibers and other materials, providing kindergarten education service, trading real
 estate and performing industrial projects, resorts and complex buildings.

Segment information according to the business segment of the Group is presented in the attached Appendix 05.

4b. Information on geographical segment

All of the plants of the Corporation are in Vietnam. The Corporation's market is mainly in Vietnam, other Asian countries (Korea, Japan, Hong Kong, China, Thailand) and other European and American countries.

Details of net external revenue in respect of geographical segment based on the location of customers are as follows:

| | Current year | Previous year |
|-----------------|-------------------|-------------------|
| Vietnam | 1.371.060.609.639 | 1.052.169.398.396 |
| Other countries | 861.616.821.043 | 697.211.998.241 |
| Total | 2.232.677.430.682 | 1.749.381.396.637 |
| | | |

5. Comparative figures

The Group made retroactive adjustments for the land rental and the fines for late payment with respect to the land lot at No. 02 Truong Chinh Street, Tay Thanh Ward, Tan Phu District, Ho Chi Minh City accumulated to the year 2024 according to Notices No. 09/TB-CCTTP dated 20 March 2024, No. 253487/TB-TB07-CCTTP dated 09 April 2024 and No. 14791/TB-CCTTP dated 30 October 2024 of Tan Phu District Tax Department regarding the land rental payable by the year 2024.

Effects of these retroactive adjustments on comparative figures in the Consolidated Financial Statements are as follows:

| | Unadjusted | | |
|------|-----------------|--|---|
| Code | figures | Adjustments | Adjusted figures |
| | | | |
| | | | |
| 313 | 108.305.519.548 | 44.776.178.674 | 153.081.698.222 |
| 421 | 497.856.654.005 | (44.776.178.674) | 453.080.475.331 |
| | 313 | Code figures 313 108.305.519.548 | Code figures Adjustments 313 108.305.519.548 44.776.178.674 |

4460

PHA

GF

.PH

4498

ÔNG

NHIÊN

V NÀC

-TP.

Address: No. 48 Tang Nhon Phu Street, Quarter 18, Tang Nhon Phu B Ward, Thu Duc City, Ho Chi Minh City CONSOLIDATED FINANCIAL STATEMENTS

For the fiscal year ended 31 December 2024

Notes to the Consolidated Financial Statements (cont.)

6. Subsequent events

There are no other material subsequent events which are required adjustments or disclosures in the Consolidated Financial Statements.

7. Other disclosures

On 22 June 2019, the People's Committee of Ho Chi Minh City issued the Decision No. 2649/QĐ-UBND on revoking and repealing the Decision No. 6077/QĐ-UBND dated 17 November 2017 of the People's Committee of Ho Chi Minh City approving the transfer of Residence Area project in Phuoc Long B Ward, Thu Duc City, Ho Chi Minh City between Saigon Agriculture Incorporation and the Corporation. Accordingly, the two parties shall return and transfer whatever they agreed upon and commit not to making any complaints afterwards; notify the relevant parties of the cancellation of the contract for transferring Residence Area Project in Quarter 4, Phuoc Long B Ward, Thu Duc City; handle any issues arising with organizations and individuals related to cancellation of the project transfer contracts previously signed by the two parties according to the applicable laws.

On 18 December 2021, the People's Court of Ho Chi Minh City made the judgement on the case in the first trial and appeal trial on 08, 09 and 15 June 2022 and released the judgement on violation of Saigon Agriculture Incorporation regarding the transfer of the Residence Area project in Quarter 4, Phuoc Long B Ward, Thu Duc City, Ho Chi Minh City as at the transfer date for an amount of VND 348.779.619.741. Accordingly, the Group made provision for loss payable to Saigon Agriculture Incorporation on the basis of the loss determined at the transfer date for an amount of VND 62.473.188.366 (see Note No. V.23).

As of the balance sheet date, work-in-process of the Residence Area project in Quarter 4, Phuoc Long B Ward, Thu Duc City is VND 187.766.564.464 (see Note No. V.7).

To date, the Business Cooperation Contract No. 52/HDHT-TCT dated 31 October 2008 between Saigon Agriculture Incorporation and the Corporation has not been declared as void or invalid and the concerned parties have not requested for termination, cancellation or change of capital contribution and profit distribution rates. The two parties also agreed to hire an independent surveyor to make the field survey, evaluation and conclusion on the construction of the entire project and audit the project's financial position as a basis for handing over the project to Saigon Agriculture Incorporation to work as an investor. The parties will thereby propose to the People's Committee of Ho Chi Minh City to handle relationship with customers who have signed contracts on sales of house to be formed in the future.

On 17 January 2024, the Corporation handed over assets of the Residence Area project in Phuoc Long B Ward, Thu Duc City, Ho Chi Minh City to Saigon Agriculture Incorporation. Currently, the Corporation and Saigon Agriculture Incorporation are taking the next steps and waiting for guidance on resolving issues (if any) arising from the cancellation of the project transfer contract between the involved parties in accordance with the applicable laws.

TổNG CÔNG TY Cổ PHÂN PHONG PHÝ

Tran Lan Anh Preparer Le Thi Tu Anh Chief Accountant Duong Khue General Director

01446006 Ho Chi Minh City, 29 March 2025

48

H UÜL HA

TU VA

Address: No. 48 Tang Nhon Phu Street, Quarter 18, Tang Nhon Phu B Ward, Thu Duc City, Ho Chi Minh City CONSOLIDATED FINANCIAL STATEMENTS

For the fiscal year ended 31 December 2024

Appendix 01: Increase/(decrease) in tangible fixed assets

Unit; VND

| | Buildings and structures | Machinery and equipment | Vehicles | Office equipment | Total |
|---|--------------------------|-------------------------|----------------|------------------|-------------------|
| Historical costs | 1 | | | | |
| Beginning balance | 677.853.624.328 | 1.563.669.884.123 | 48.598.813.213 | 11.395.766.453 | 2.301.518.088.117 |
| Acquisition during the year | 7. | 3.016.155.981 | 9. ★ | 1.448.000.000 | 4.464.155.981 |
| Completed construction | 5 i s | 8.730.066.944 | 6.774.677.573 | (#8) | 15.504.744.517 |
| Purchase of financial leased assets | 5 () | 13.717.632.454 | i i | | 13.717.632.454 |
| Liquidation, disposal | 15. | (47.835.909.548) | (50.750.000) | · · | (47.886.659.548) |
| Ending balance | 677.853.624.328 | 1.541.297.829.954 | 55.322.740.786 | 12.843.766.453 | 2.287.317.961.521 |
| In which: | | | | | |
| Assets fully depreciated but still in use | 61.432.353.928 | 421.887.442.213 | 10.028.955.736 | 3.776.420.883 | 497.125.172.760 |
| Assets waiting for liquidation | | | = | 11 (24) | ¥ |
| Depreciation | | | | | |
| Beginning balance | 241.993.998.440 | 978.677.119.384 | 29.247.412.660 | 6.555.658.512 | 1.256.474.188.996 |
| Depreciation during the year | 27.516.296.055 | 98.567.899.254 | 4.155.136.445 | 603.601.797 | 130.842.933.551 |
| Purchase of financial leased assets | J=1 | 3.919.311.638 | | · | 3.919.311.638 |
| Liquidation, disposal | - | (46.446.675.058) | (50.750.000) | L18) | (46.497.425.058) |
| Ending balance | 269.510.294.495 | 1.034.717.655.218 | 33.351.799.105 | 7.159.260.309 | 1.344.739.009.127 |
| Carrying values | - 1 ²⁷ | | | | |
| Beginning balance | 435.859.625.888 | 584.992.764.739 | 19.351.400.553 | 4.840.107.941 | 1.045.043.899.121 |
| Ending balance | 408.343.329.833 | 506.580.174.736 | 21.970.941.681 | 5.684.506.144 | 942.578.952.394 |
| In which: | | | | | |
| Assets temporarily not in use | (*) | | .5 | (清朝) | a di |
| Assets waiting for liquidation | ()() | 海 | | 9 ₹3 | - |

Tran Lan Anh Preparer

Le Thi Tu Anh Chief Accountant







Address: No. 48 Tang Nhon Phu Street, Quarter 18, Tang Nhon Phu B Ward, Thu Duc City, Ho Chi Minh City CONSOLIDATED FINANCIAL STATEMENTS

For the fiscal year ended 31 December 2024

Appendix 02: Taxes and other obligations to the State Budget

Unit: VND

| | Beginning balance | | Increases duri | ng the year | Ending balance | |
|--|-------------------|--------------------|-----------------|-------------------|----------------|-------------|
| · · | Payables | Receivables | Amount payable | Amount paid | Payables | Receivables |
| VAT on local sales | 382.180.812 | 9#3 | 17.148.210.867 | (15.129.827.539) | 2.400.564.140 | * |
| VAT on imports | 1 1 | T 186 | 3.733.099.933 | (3.733.099.933) | 🛎 | 2 |
| Export-import duties | 120 | <u>-</u> | 448.545.364 | (448.545.364) | <u>**</u> | |
| Corporate income tax | 1.029.362.446 | 207.769.015 | 3.482.742.573 | (3.874.434.936) | 637.670.083 | 207.769.015 |
| Personal income tax | 4.713.948.795 | = ; = 1 | 27.652.025.401 | (30.898.101.092) | 1.467.873.104 | |
| Natural resource tax | 12.833.450 | n 949 | 256.092.210 | (255.092.050) | 13.833.610 | ** |
| Property tax, land rental | 121.208.629.036 | 1 2 | 82.527.983.102 | (203.135.311.534) | 601.300.604 | |
| Withholding tax | | | 90.877.326 | (90.877.326) | | |
| License duty | - % | | 20.500.000 | (20.500.000) | = 0= | - |
| Other fees, legal fees, and other duties | 25.734.743.683 | | 3.571.405.126 | (29.306.148.809) | | |
| Total | 153.081.698.222 | 207.769.015 | 138.931.481.902 | (286.891.938.583) | 5.121.241.541 | 207.769.015 |
| | | | | | | |

Tran Lan Anh Preparer Le Thi Tu Anh Chief Accountant TổNG CÔNG TY CÔ PHẦN



Address: No. 48 Tang Nhon Phu Street, Quarter 18, Tang Nhon Phu B Ward, Thu Duc City, Ho Chi Minh City CONSOLIDATED FINANCIAL STATEMENTS

For the fiscal year ended 31 December 2024

Appendix 03: Increase/(decrease) in loans and financial leases

Unit: VND

Details of increase/(decrease) in short-term loans and financial leases during the year are as follows:

| | Beginning balance | Increases during the year | Transfer from long- term loans | Increase due to principal-added interest | Exchange difference | Amount repaid during the year | Ending balance |
|--|-------------------|---------------------------|-----------------------------------|--|---------------------|-------------------------------|-----------------|
| Current portions of long-term loans payable to related parties | 14.250.503.699 | | 16.407.437.552 | 5 4 0 | 603.856.628 | (14.822.960.557) | 16.438.837.322 |
| Short-term loans and financial leases payable to other organizations and individuals | 388.333.294.688 | 1.030.647.552.792 | 6.896.028.470 | 1.953.641.444 | 9.186.963 | (1.070.016.203.444) | 357.823.500.913 |
| Short-term loans from banks | 305.420.464.768 | 1.029.614.052.792 | = | (- | 9.186.963 | (1.053.973.164.563) | 281.070.539.960 |
| Short-term loans from individuals | 70.632.567.208 | 1.033.500.000 | | 1.953.641.444 | | (2.146.747.699) | 71.472.960.953 |
| Current portions of long-term loans | 1.920.000.000 | 4 | ¥ | (9) | 628 | (1.920.000.000) | |
| Current portions of financial leases | 10.360.262.712 | | 6.896.028.470 | | | (11.976.291.182) | 5.280.000.000 |
| Total | 402.583.798.387 | 1.030.647.552.792 | 23.303.466.022 | 1.953.641.444 | 613.043.591 | (1.084.839.164.001) | 374.262.338.235 |

Details of increase/(decrease) in long-term loans and financial leases during the year are as follows:

| | Beginning balance | Increases during the year | Transfer to current portions of long-term loans | Increase due to principal-added interest | Exchange difference | Amount repaid during the year | Ending balance |
|--|-------------------|---------------------------|---|--|---------------------|-------------------------------|-----------------|
| Long-term loans from related parties | 509.186.881.533 | | (16.407.437.552) | - | 23.551.334.181 | | 516.330.778.162 |
| Long-term loans and financial leases payable to other organizations and | 5 6 | 8 | | | | | |
| individuals | 51.877.333.602 | 37.018.858.714 | (6.896.028.470) | | 2 | (10.542,362,923) | 71.457.800.923 |
| Long-term loans from banks | J# | 6.325.404.134 | 100 PART N 100 PART 1 1 1 1 1 1 1 1 1 1 1 1 1 1 1 1 1 1 1 | (,₩. | : | | 6.325.404.134 |
| Financial leases | 51.877.333.602 | 30.693.454.580 | (6.896.028.470) | 7 2 0 | | (10.542.362.923) | 65.132.396.789 |
| Total | 561.064.215.135 | 37.018.858.714 | (23.303.466.022) | 2 | 23.551.334.181 | (10.542.362.923) | 587.788.579.085 |
| | | | | | | | |

Tran Lan Anh Preparer Le Thi Tu Anh Chief Accountant To Chi Minh City, 29 March 2025

cổ phần PHONG PHÚ



Address: No. 48 Tang Nhon Phu Street, Quarter 18, Tang Nhon Phu B Ward, Thu Duc City, Ho Chi Minh City CONSOLIDATED FINANCIAL STATEMENTS

For the fiscal year ended 31 December 2024

Appendix 04: Statement of changes in owner's equity

Unit: VND

| | Owner's capital | Share premiums | Investment and development fund | Retained earnings | Benefits of non- controlling shareholders | Total |
|--|-----------------|----------------|--|--------------------------------|---|--------------------|
| Beginning balance of the previous year Retroactive adjustments for land rental and | 746.708.910.000 | 32.368.276.001 | 440.807.767.529 | 539.772.159.353 | 24.115.880.832 | 1.783.772.993.715 |
| fines for late payment of land rental | | 250 | 5#3 | (44.776.178.674) | | (44.776.178.674) |
| Beginning balance of the previous year Increase due to business combination in the | 746.708.910.000 | 32.368.276.001 | 440.807.767.529 | 494.995.980.679 | 24.115.880.832 | 1.738.996.815.041 |
| previous year | | | - | | 100.000,000 | 100.000.000 |
| Profit in the previous year | ** | ¥6 | (| 311.362.639.035 | 5.380.495.747 | 316.743.134.782 |
| Appropriation for funds in the previous year | <u>.</u> | | 30.216.167.734 | (53.801.048.706) | 2.099.709.279 | (21.485.171.693) |
| Dividend distribution in the previous year Compensation to the Board of Management, | | | Statements trademates (TVA) Person 1 | (298.683.564.000) | (1.280.000.000) | (299.963.564.000) |
| the Supervisory Board and the Executive | | | | | | * |
| Board | | je | | (1.024.913.537) | (85.753.129) | (1.110.666.666) |
| Taxes collected in arrears | (#3 | = 4 | 140 | (385.439.896) | | (385.439.896) |
| Other adjustments | 140 | | H() | 616.821.756 | | 616.821.756 |
| Ending balance of the previous year | 746.708.910.000 | 32.368.276.001 | 471.023.935.263 | 453.080.475.331 | 30.330.332.729 | 1.733.511.929.324 |
| Beginning balance of the current year Increase due to business combination during | 746.708.910.000 | 32.368.276.001 | 471.023.935.263 | 453.080.475.331 | 30.330.332.729 | 1.733.511.929.324 |
| the year | - | P.25 | - | | 260.000.000 | 260.000.000 |
| Profit in the current year | - | - | (4) | 373.773.464.227 | 6.767.510.622 | 380.540.974.849 |
| Appropriation for funds in the current year | | | 41.372.355.446 | (84.366.956.515) | 1.960.417.986 | (41.034.183.083) |
| Distribution of dividends, advance of | | | | | | |
| dividends in the current year | - | - 4 | × 2 | (186.677.227.500) | (1.600.000.000) | (188.277.227.500) |
| Compensation to the Board of Management, | | | | | # F | |
| the Supervisory Board and the Executive | | | | (CEST/1891/18) (ESSTRESS/1897) | 0250025255002555 | THE THEFT HUNDSHOW |
| Board | | | | (1.011.644.444) | (70.800.000) | (1.082.444.444) |
| Other adjustments | | | | 99.702.194 | | 99.702.194 |
| Ending balance of the current year | 746.708.910.000 | 32.368.276.001 | 512.396.290.709 | 554.897.813.293 | 37.647.461.337 | 1.884.018.751.340 |

Tran Lan Anh Preparer

Le Thi Tu Anh Chief Accountant

He chi Minh City, 29 March 2025 TỔNG CÔNG TY CỔ PHẦN

Address: No. 48 Tang Nhon Phu Street, Quarter 18, Tang Nhon Phu B Ward, Thu Duc City, Ho Chi Minh City

CONSOLIDATED FINANCIAL STATEMENTS

For the fiscal year ended 31 December 2024

Appendix 05: Segment information according to the business segments

Unit: VND

Information on the Group's financial performance, fixed assets, other non-current assets and values of remarkable non-cash expenses according to the business segments is as follows:

| | | Trading, servicing, | 1999 200 1998 | GEN WING |
|---|-------------------|---------------------------|---------------|-------------------|
| | Manufacturing | others | Deductions | Total |
| Current year | | VARIANTE ARTIVANTA DE ART | | |
| Net external revenue | 1.818.795.174.098 | 413.882.256.584 | | 2.232.677.430.682 |
| Net inter-segment revenue | | | | |
| Total net revenue | 1.818.795.174.098 | 413.882.256.584 | | 2.232.677.430.682 |
| | | | | |
| Segment financial performance | 331.546.130.969 | 97.603.327.112 | | 429.149.458.081 |
| Expenses not attributable to segments | | | , | (346.595.333.255) |
| Operating profit | | | | 82.554.124.826 |
| Financial income | | | | 48.549.589.677 |
| Financial expenses | | | | (103.476.344.756) |
| Gain or loss in joint ventures, associates | 341.513.811.828 | 10.493.129.467 | | 352.006.941.295 |
| Other income | | | | 8.896.409.854 |
| Other expenses | | | | (4.507.003.474) |
| Current income tax | | | | (3.482.742.573) |
| Deferred income tax | | | 2 | · |
| Profit after tax | | | | 380.540.974.849 |
| | 10 7/0 212 55/ | | | 10.740.212.554 |
| Total expenses on acquisition of fixed assets and other non-current assets | 10.740.312.556 | | | 10.740.312.556 |
| Total depreciation/(amortization) and allocation of long-term prepayments | 49.987.252.764 | 24.284.007.858 | - | 74.271.260.622 |
| Total remarkable non-cash expenses (except depreciation/(amortization) and allocation of long-term prepayments) | (773.310.189) | (31.250.000) | | (804.560.189) |

Address: No. 48 Tang Nhon Phu Street, Quarter 18, Tang Nhon Phu B Ward, Thu Duc City, Ho Chi Minh City CONSOLIDATED FINANCIAL STATEMENTS

For the fiscal year ended 31 December 2024

Appendix 05: Segment information according to the business segments (cont.)

| ¥ | Manufacture in | Trading, servicing, | • | - |
|---|-------------------|---------------------|---------------------------------------|-------------------|
| Previous year | Manufacturing | others | Deductions | Total |
| Net external revenue | 1.462.257.148.901 | 287.124.247.736 | - | 1.749.381.396.637 |
| Net inter-segment revenue | ¥ | 4 | 2 | |
| Total net revenue | 1.462.257.148.901 | 287.124.247.736 | | 1.749.381.396.637 |
| Segment financial performance | 294.892.858.259 | 52.851.103.516 | | 347.743.961.775 |
| Expenses not attributable to segments | | | | (298.884.422.121) |
| Operating profit | | | | 48.859.539.654 |
| Financial income | | | | 43.283.518.454 |
| Financial expenses | | | | (87.735.875.529) |
| Gain or loss in joint ventures, associates | 335.271.498.326 | (15.003.383.748) | | 320.268.114.578 |
| Other income | | | | 124.867.296 |
| Other expenses | | | | (5.065.667.225) |
| Current income tax | | | | (2.991.362.446) |
| Deferred income tax | | | | • |
| Profit after tax | | | _ | 316.743.134.782 |
| Total expenses on acquisition of fixed assets and other non-current assets | 111.529.411.172 | 6.150.147.545 | - | 117.679.558.717 |
| Total depreciation/(amortization) and allocation of long-term prepayments | 96.835.431.134 | 43.912.189.655 | | 140.747.620.789 |
| Total remarkable non-cash expenses (except depreciation/(amortization) and allocation of long-term prepayments) | 4.158.590.671 | 500.000.000 | · · · · · · · · · · · · · · · · · · · | 4.658.590.671 |





Address: No. 48 Tang Nhon Phu Street, Quarter 18, Tang Nhon Phu B Ward, Thu Duc City, Ho Chi Minh City CONSOLIDATED FINANCIAL STATEMENTS

For the fiscal year ended 31 December 2024

Appendix 05: Segment information according to the business segments (cont.)

The Group's assets and liabilities according to the business segments are as follows:

| | | Trading, servicing, | | 1940 |
|-------------------------------|-------------------|---------------------|---------------------------------------|-------------------|
| | Manufacturing | <u>others</u> | Deductions | Total |
| Ending balance | | | | |
| Direct assets of segment | 1.272.685.899.604 | 843.240.847.843 | - | 2.115.926.747.447 |
| Allocated assets | 4.502.496.148 | 73.192.157 | - | 4.575.688.305 |
| Unallocated assets | | | | 1.458.549.617.583 |
| Total assets | | | | 3.579.052.053.335 |
| | | | 1.7 | 7 |
| Direct liabilities of segment | 709.525.970.547 | 697.823.893.360 | | 1.407.349.863.907 |
| Allocated liabilities | 3.486.165.985 | 793.306.616 | | 4.279.472.601 |
| Unallocated liabilities | | | 0.00 | 283.403.965.487 |
| Total liabilities | | | _ | 1.695.033.301.995 |
| | | 4 | | |
| Beginning balance | | | | |
| Direct assets of segment | 1.229.025.131.828 | 878.614.527.670 | | 2.107.639.659.498 |
| Allocated assets | 230.707.224 | 392.314.288 | - | 623.021.512 |
| Unallocated assets | | | · · · · · · · · · · · · · · · · · · · | 1.430.516.778.791 |
| Total assets | * | | (- | 3.538.779.459.801 |
| | W 1 & | | | |
| Direct liabilities of segment | 759.660.777.804 | 604.280.072.616 | | 1.363.940.850.420 |
| Allocated liabilities | 766.156.304 | 221,346,493,881 | | 222.112.650.185 |
| Unallocated liabilities | · · | | | 219.214.029.872 |
| Total liabilities | | | 0;= | 1.805.267.530.477 |
| stor numerous respects TOTAL | | | | 21000120710001477 |

Tran Lan Anh Preparer Le Thi Tu Anh Chief Accountant Họ Chi Minh City, 29 March 2025

TổNG CÔNG TY

CỔ PHẨN

PHONG PHÚ



